

Bedroom, Office, Kitchen 🕲 Occasional Furniture

Made in America



## Mission Furniture

The mission style furniture emerged in the southwest United States during the 1800s.

Mission style is a design that emphasizes simple horizontal and vertical lines and flat panels that accentuate the grain of wood. With little waste and a sense of balance, mission furniture connects us with nature, and portrays a sense of serenity.

## Shaker Furniture

Shaker furniture is a distinctive style of furniture developed in the northeast United
States in the early 1800s by the Shakers. Shakers had guiding principles of simplicity,
utility, and honesty. Their beliefs were reflected in the well-made and durable furniture.

Our AKL collection lives up to both the Mission and Shaker ideals. Our craftsmanship and attention to detail combine to give you an heirloom quality of art that also provides generations of solid usefulness.

You will find many options for your home in the following pages.

## CONTENTS

BEDROOM	OFFICE
Beds 4-5	Desks14-17
Newport7	Files 18-19
Cambridge8	Bookcases20-21
Simplicity9	OCCASIONAL FURNITURE
Kingston10	Hall Tables22
Lexington 10	Plant Stands 23
	Kitchen Islands24-25
Mirrors12	Hardware26
Options 13	Stain Colors27

# Bedroom Furniture



TO DESCRIPE THE AKL BEDROOM COLLECTION. BEDS COME IN FOUR BASIC DESIGNS WITH AN UPHOLSTERED HEADBOARD OPTION. FURTHER, OUR CASE GOODS ARE AVAILABLE IN A CHOICE OF 5 DESIGNS. ADD YOUR CHOICE OF COLORS AND HARDWARE TO CREATE YOUR PERFECT BEDROOM.

## Mission Beds

81 King (3 Panel) 83 Queen (2 Panel) 85 Full (2 Panel) 87 Twin (1 Panel) Flat Panel Headboard 55"h Footboard 15"h Also available as headboard only





# Sleigh Beds

61 King (3 Panel) 63 Queen (2 Panel) 65 Full (2 Panel) 67 Twin (1 Panel) **Raised Panel** Headboard 48"h Footboard 30"h Also available as headboard only

# Simplicity Beds

30 King (3 Panel) 33 Queen (2 Panel) 35 Full (2 Panel) 37 Twin (1 Panel) Flat Panel Headboard -45"h Footboard - 14"h Also available as headboard only



# Panel Beds



41 King (4 Panel)
43 Queen (3 Panel)
45 Full (3 Panel)
47 Twin (2 Panel)
Flat Panel
Headboard 51"h
Footboard 27"h
Also available as headboard only



**Upholstered Headboard** 



# Newport Series



## 800 Series Flat Panel with Inset Drawers



808 - 3 Drawer Nightstand

**802 - Double Dresser** 60"w x 20"d x 37½"h

**803 - Triple Dresser** 72"w x 20"d x 37½"h

804 - Four Drawer Chest of Drawers 38"w x 20"d x 42"h

805 - Five Drawer Chest of Drawers  $38"w \times 20"d \times 51"h$ 

806 - Six Drawer Chest of Drawers 38" $\omega$  x 20"d x 61"h

**807 - Armoire** 38"w x 20"d x 61"h

808 - Three Drawer Nightstand 20"w x 18"d x 27½"h

809 - Nightstand with Door 20"w x 18"d x  $27\frac{1}{2}$ "h

810 - Nightstand with Open Shelf 20"w x 18"d x  $27\frac{1}{2}$ "h

**811 - Nightstand without Door** 20"w x 18"d x 27½"h

## Newport Series



### 800 Series Flat Panel with Inset Drawers



809 - Nightstand with Door

**802 - Double Dresser** 60"w x 20"d x 37½"h

**803 - Triple Dresser** 72"w x 20"d x 37½"h

804 - Four Drawer Chest of Drawers 38"w x 20"d x 42"h

805 - Five Drawer Chest of Drawers 38"w x 20"d x 51"h

806 - Six Drawer Chest of Drawers 38"w x 20"d x 61"h **807 - Armoire** 38"w x 20"d x 61"h

808 - Three Drawer Nightstand 20"w x 18"d x 27½"h

**809 - Nightstand with Door** 20"w x 18"d x 27½"h

810 - Nightstand with Open Shelf 20"w x 18"d x 27½"h

811 - Nightstand without Door 20"w x 18"d x 27½"h

# Cambridge Series



## 600 SERIES FLAT PANEL WITH OVERLAY DRAWERS



608 - 3 Drawer Nightstand

**602 - Double Dresser** 60"w x 20"d x 37½"h

**603 - Triple Dresser** 72"w x 20"d x 37½"h

604 - Four Drawer Chest of Drawers 38"w x 20"d x 42"h

605 - Five Drawer Chest of Drawers 38"w x 20"d x 51"h

606 - Six Drawer Chest of Drawers 38"w  $\times 20$ "d  $\times 61$ "h

**607 - Armoire** 38"w x 20"d x 61"h

608 - Three Drawer Nightstand 20"w x 18"d x 27½"h

609 - Nightstand with Door 20"w x 18"d x  $27\frac{1}{2}$ "h

610 - Nightstand with Open Shelf 20"w x 18"d x 27½"h

611 - Nightstand without Door 20"w x 18"d x 27½"h

# Simplicity Series



## 400 SERIES SOLID SIDE WITH OVERLAY DRAWERS



411 - Nightstand without door

**402 - Double Dresser** 60"w x 20"d x 37½"h

**403 - Triple Dresser** 72"w x 20"d x 37½"h

404 - Four Drawer Chest of Drawers 38"w x 20"d x 42"h

405 - Five Drawer Chest of Drawers 38"w x 20"d x 51"h

406 - Six Drawer Chest of Drawers 38"w x 20"d x 61"h **407 - Armoire** 38"w x 20"d x 61"h

408 - Three Drawer Nightstand 20"w x 18"d x 27½"h

**409 - Nightstand with Door** 20"w x 18"d x 27½"h

410 - Nightstand with Open Shelf 20"w x 18"d x 27½"h

411 - Nightstand without Door 20"w x 18"d x 27½"h

## Kingston

## Lexington



**700 Series**Solid panels with inset drawers
KINGSTON

- **702 Double Dresser** 60"w x 20"d x 37½"h
- **703 Triple Dresser** 72"w x 20"d x 37½"h
- 704 Four Drawer Chest of Drawers 38"w x 20"d x 42"h
- 705 Five Drawer Chest of Drawers 38"w x 20"d x 51"h
- 706 Six Drawer Chest of Drawers 38"w x 20"d x 61"h
- **707 Armoire** 38"w x 20"d x 61"h
- 708 Three Drawer Nightstand 20"w x 18"d x 27½"h
- **709 Nightstand with Door** 20"w x 18"d x 27½"h
- 710 Nightstand with Open Shelf 20"w x 18"d x 27½"h
- 711 Nightstand without Door 20"w x 18"d x 27½"h



**500 Series**Solid panels with overlay drawers
LEXINGTON

- **502 Double Dresser** 60"w x 20"d x 37½"h
- **503 Triple Dresser** 72"w x 20"d x 37½"h
- 504 Four Drawer Chest of Drawers 38"w x 20"d x 42"h
- 505 Five Drawer Chest of Drawers 38"w x 20"d x 51"h
- 506 Six Drawer Chest of Drawers 38"w x 20"d x 61"h
- **507 Armoire** 38"ω x 20"d x 61"h
- 508 Three Drawer Nightstand 20"w x 18"d x 27½"h
- **509 Nightstand with Door** 20"w x 18"d x 27½"h
- 510 Nightstand with Open Shelf 20"w x 18"d x  $27\frac{1}{2}$ "h
- 511 Nightstand without Door 20"w x 18"d x 27½"h

# Case goods available in 5 designs



800 Series
Flat panels with
inset drawers
NEWPORT
Nightstand with door



700 Series
Solid panels with
inset drawers
KINGSTON
3 Drawer nightstand



400 Series
Solid panels with
overlay drawers
SIMPLICITY
Nightstand without door



600 Series
Flat panels with
overlay drawers
CAMBRIDGE
2 Drawer nightstand
with open shelf



500 Series
Solid panels with
overlay drawers
LEXINGTON
3 Drawer nightstand







Armoire
38"w x 20"d x 61"h
Including 2 adjustable
shelves and clothes rods



Chest of Drawers
4 Drawer - 38"w x 20"d x 42"h
5 Drawer - 38"w x 20"d x 51"h
6 Drawer - 38"w x 20"d x 61"h





103 - Wall Mirror 48"w x 24"h

Beveled mirrors also available



102 - Mirror 42"ω x 37"h 101 - Mirror 38"ω x 34"h (not shown)




**Jewelry Mirror** 



# Options







**Jewelry Drawers** - available in double and triple dressers







Power Strip
Two 110V outlets and 1 USB port,
available on nightstands or dressers

## 1200 SERIES Office Furniture



All desks are available as writing desks Writing desks include a regular drawer Computer desks include a keyboard drawer



Keyboard Drawer



1211-M - Student Computer Desk Includes Keyboard Drawer 51"w x 24"d x 30"h



(Includes drawers) 51"w x 24"d x 30"h

1209-M - Knee Hole Computer Desk (Includes keyboard drawer) 51"w x 24"d x 30"h



1213-M - Small Writing Desk (Includes drawer) 36½"w x 24"d x 30"h

# 1215-M - Computer Desk (includes computer drawer ) 51"w x 24"d x 30"h 1216-M - Writing Desk (includes drawer) 51"w x 24"d x 30"h





1276 - Desk Top Organizer 44½"w x 9"d x 10"h

## COMPUTER AND WRITING DESKS ARE AVAILABLE WITH YOUR CHOICE OF FIVE TOPS



**1270 - Tall Computer Desk Top** 48"w x 12"d x 25"h



1272 - Writing Desk Top 48"w x 12"d x 25"h



1274 - Low Computer Desk Top 48"w x 12"d x 13½"h



1278 - Small Desk Top Organizer 34"w x 9"d x 10"h


## 1200 SERIES Office Furniture




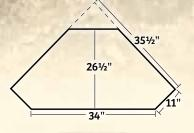
**1250 - Secretary Desk** 32"w x 16"d x 43"h



**1249 - Secretary Desk** 32"w x 16"d x 43"h









1256 - Corner Computer Desk 30"h (with 2 adjustable shelves)



1266 - Corner Desk Top 20"h



1659 - Mission Desk Chair with gas lift



1660 - Mission Rocking Chair - 34" high



1760 - 60" Farm Bench

1772 - 72" Farm Bench

## 1200 SERIES File Cabinets

SH - Shaker



SP - Mission
with Solid Sides and Fronts



1222-SP

FP - Mission with Flat Panel Sides and Front



1222-FP

#### **File Cabinets**

1224 - Four Drawer File Cabinet - 21½"w x 24"d x 56"h

1223 - Three Drawer File Cabinet - 21½"w x 24"d x 43"h

1222 - Two Drawer File Cabinet - 21½"w x 24"d x 30"h (Legal size file cabinets also available)

\*All Shaker (SH) File Cabinets are 19½" wide



Optional Keyed Locks



1233-FP - Bookcase Flat Panel Top For File Cabinet 36"w x 14"d x 48"h



1232-FP - Two Drawer Flat Panel Lateral File Cabinet 35½" w x 20"d x 30"h

1233-SP - Solid Panel Bookcase Top (not shown)
1232-SP - Two Drawer Lateral File Cabinet (not shown)

#### 1235-FP - Bookcase Flat Panel Top For File Cabinet 66"w x 14"d x 48"h



1234-FP - Four Drawer Flat Panel Lateral File Cabinet
1235-SP - Bookcase Solid Panel Top For File Cabinet (not shown)
1234-SP - Four Drawer Solid Panel Lateral File Cabinet (not shown)
65"w x 20"d x 30"h




1234-FP - Four Drawer Flat Panel Lateral File Cabinet 65" w x 20" d x 30" h



1337 - CD Rack 12"w x 12"d x 48"h Holds 126 CDs

1359 - DVD Rack 14"w x 12"d x 48"h Holds 72 DVDs

## 1300 SERIES Bookcases



#### **Country Mission Bookcase**

#### 24" Wide Bookcases

1322 - 24" x 12" x 30"h - 2 Adjustable Shelves

1323 - 24" x 12" x 36"h - 2 Adjustable Shelves

1324 - 24" x 12" x 48"h - 3 Adjustable Shelves

1325 - 24" x 12" x 60"h - 4 Adjustable Shelves

1326 - 24" x 12" x 72"h - 5 Adjustable Shelves

1327 - 24" x 12" x 84"h - 6 Adjustable Shelves

#### 30" Wide Bookcases

1352 - 30" x 12" x 30"h - 2 Adjustable Shelves

1353 - 30" x 12" x 36"h - 2 Adjustable Shelves

1354 - 30" x 12" x 48"h - 3 Adjustable Shelves

1355 - 30" x 12" x 60"h - 4 Adjustable Shelves

1356 - 30" x 12" x 72"h - 5 Adjustable Shelves

1357 - 30" x 12" x 84"h - 6 Adjustable Shelves

#### 36" Wide Bookcases

1302 - 36" x 12" x 30"h - 2 Adjustable Shelves

1303 - 36" x 12" x 36"h - 2 Adjustable Shelves

1304 - 36" x 12" x 48"h - 3 Adjustable Shelves

1305 - 36" x 12" x 60"h - 4 Adjustable Shelves

1306 - 36" x 12" x 72"h - 5 Adjustable Shelves

1307 - 36" x 12" x 84"h - 6 Adjustable Shelves



#### **Mission Flat Panel Bookcase**

#### 24" Wide Bookcases

1382 - 24" x 12" x 30"h - 2 Adjustable Shelves

1383 - 24" x 12" x 36"h - 2 Adjustable Shelves

1384 - 24" x 12" x 48"h - 3 Adjustable Shelves

1385 - 24" x 12" x 60"h - 4 Adjustable Shelves

1386 - 24" x 12" x 72"h - 5 Adjustable Shelves

1387 - 24" x 12" x 84"h - 6 Adjustable Shelves

#### 30" Wide Bookcases

1392 - 30" x 12" x 30"h - 2 Adjustable Shelves

1393 - 30" x 12" x 36"h - 2 Adjustable Shelves

1394 - 30" x 12" x 48"h - 3 Adjustable Shelves

1395 - 30" x 12" x 60"h - 4 Adjustable Shelves

1396 - 30" x 12" x 72"h - 5 Adjustable Shelves

1397 - 30" x 12" x 84"h - 6 Adjustable Shelves

#### 36" Wide Bookcases

1372 - 36" x 12" x 30"h - 2 Adjustable Shelves

1373 - 36" x 12" x 36"h - 2 Adjustable Shelves

1374 - 36" x 12" x 48"h - 3 Adjustable Shelves

1375 - 36" x 12" x 60"h - 4 Adjustable Shelves

1376 - 36" x 12" x 72"h - 5 Adjustable Shelves

1377 - 36" x 12" x 84"h - 6 Adjustable Shelves

# 1300 SERIES Bookcases





#### **Country Mission Corner Bookcase**

1362 - 30"h Corner Bookcase - 2 Adjustable Shelves

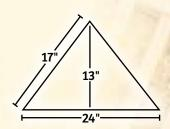
1363 - 36"h Corner Bookcase - 2 Adjustable Shelves

1364 - 48"h Corner Bookcase - 3 Adjustable Shelves

1365 - 60"h Corner Bookcase - 4 Adjustable Shelves

1366 - 72"h Corner Bookcase - 5 Adjustable Shelves

1367 - 84"h Corner Bookcase - 6 Adjustable Shelves



#### **Corner Bookcase**

1342 - 30"h Corner Bookcase - 2 Adjustable Shelves

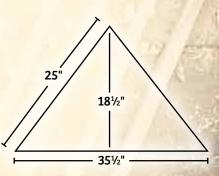
1343 - 36"h Corner Bookcase - 2 Adjustable Shelves

1344 - 48"h Corner Bookcase - 3 Adjustable Shelves

1345 - 60"h Corner Bookcase - 4 Adjustable Shelves

1346 - 72"h Corner Bookcase - 5 Adjustable Shelves

1347 - 84"h Corner Bookcase - 6 Adjustable Shelves



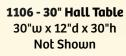
# 1100 SERIES Occasional Furniture



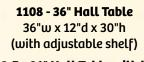
1107 - 24" Hall Table 24"w x 12"d x 30"h (with adjustable shelf)



1107-B - 24" Hall Table with Back 24"w x 12"d x 30"h (with adjustable shelf)



1106 B - 30" Hall Table with Back 30"w x 12"d x 30"h Not Shown



1108-B - 36" Hall Table with back 36"w x 12"d x 30"h



**1112 - Phone Stand** 16"w x 14"d x 30"h



1112-B - Phone Stand with Back 16"w x 14"d x 30"h



1360 - Dictionary Stand 24"w x 15"d x 46"h



# 1500 SERIES Kitchen Islands



#### FORMICA EDGE PROFILES (Not Actual Size)







**Formica Colors** 

#### **BUTCHER BLOCK TOPS**



Black Walnut



**Red Oak** 



Lyptus



Cherry



Maple

Kitchen islands are available in 42" heights



1538-D - Kitchen Island - with drawers on right side
1540-R - Kitchen Island - with three doors (not shown)
60"w x 34"d x 36"h

**Rear View** 



1555-R - Kitchen Island - with two doors
1550-D - Kitchen Island - with one door and drawers on right (not shown)
43"w x 34"d x 36"h



1634 - Breakfast Stool - 24" seat 1636 - Breakfast Stool - 30" seat



1634 - Breakfast Stool 30" seat with optional arms and leather seat.

Available with leather or upholstered seat



1644 - Bar Stool 24" 1646 - Bar Stool 30" 11"x15" seat

## HARDWARE CHOICES



## COLORS

#### $STAIN\ COLORS\ \ \text{We Will Use Any OCS Stains}$

#### **Cherry Wood**



Rich Tobacco OCS-228



Harvest OSC-116



Autumn Wheat 421



Natural



Acres OCS-106

#### Oak Wood



Rich Tobacco OCS-228



Harvest OSC-116



Autumn Wheat 421



Natural



Golden Oak



Provincial OSC-112



Antique Slate OCS-118



Asbury OCS-117

#### Brown Maple Wood



Rich Tobacco OCS-228



Acres OCS-106



OCS-113



Antique Slate OCS-118



Asbury OCS-117

#### Quartersawn White Oak Wood



tumn Wh



Michael's OCS-113

Color will be influenced by the grain and species of wood. These printed samples may not be an exact representation of the wood grain or stain colors.



## <u>Authentically Krafted In Lancaster County</u>



#### CARE OF HARDWOOD FURNITURE

Tips on how to care for your solid hardwood furniture:
With proper care your furniture will provide years of
enjoyment and will be family heirlooms. Maintain a
humidity controlled environment. Your home should
be kept in the 35 to 45% humidity range to prevent
warping, cracking, and excessive expansion or contraction
of solid wood panels, etc.

Avoid placing your furniture in continued direct sunlight or direct heat such as near furnace ducts, or radiators.

Clean with water using a soft sponge or cloth.

Dry immediately with a soft cloth. Avoid polish that contains any silicones.

All products signed and dated for authenticity.