anthentic Barnwood Furniture





Authentic **Barnwood Furniture**



MARCH 2018 PRINTING

...for your Home.

UrbanBarnwoodFurniture.com



Leather Options

Genuine Leather





Pecan

London Tan



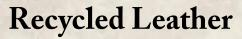


Mahogany

Vintage Black



Vintage Grey





Diablo Java



Bandit - Rawhide



Desperado - Mahogany Maverick - Taupe





Diablo - Ebony





Desperado - Harness



Standard Colors Base Price

Includes any OCS and FC Stains





Clear

Provincial



Tavern



OCS Medium



Creek Slate



R-R



Ebony




PremiumColors Add 15%





Distressed Pearl



#3 Glaze

White/Black Glaze



Windswept

Plus any two-tones, glazes, paints and custom finishing.

Standard Table Heights

Dining height: 30" Counter height: 36" Bar height: 42"

Ordering non-standard Table Sizes

Width x Length x (Multiplier) Noted in price list with each table style. Note: Each table has a different multiplier. Example: 42" x 80" x _____.

Ordering Info

When ordering, please provide: 1. Quantity

- 2. Item number and description
- 3. Size
- 4. Leaves (specify quantity of leaves and with or without skirt)

5. Stain

- 6. Wood specie
- 7. Edge on table top
- 8. Open nails filled with epoxy.
- 9. Hardware

10. Customer Name

11. Purchase Order Number

12. For custom pieces, please note sizes and quote number if you had requested a quote prior to your order.

Please FAX your order to: 330-893-4139. Or, EMAIL to: irenewcc@safecommail.com

Note: Expect a reply confirmation from us within one-half business day. If you do not receive confirmation, please resend or call us at 330-893-1322 to confirm order.

To download digital Photos or latest Catalog visit: UrbanBarnwoodFurniture.com

Mission Roundover

Mission Roundover with Hand Worn Corner This edge is most popular and shown on all tops in this catalog.

> Hand Hewn Edge

Chamfer Edge at 45 degrees

Tabletop Edge **Options**



Contents

Leather Options ... 2 Stain Options ... 2 Ordering Info...3 Tabletop Edge Options ... 3 **DINING** Collections ... 5 **BEDROOM** Collections ... 55 LIVING ROOM Collections ... 67

UrbanBarnwoodFurniture.com

SERVERS, HUT	CHES, BUFFETS		BENCHES			BAR CHAIRS	CHAIRS
Amanzo Wine Server p7	Croft Server p15	With the second secon	Almanzo p7	Extend-a-Bench p7	Stretford p35	Mission Bar p47	Bristol p9
The second secon	Fdinburgh Server p17	Manchester Hutch p21	Bristol p9	Farmhouse p19	Vienna p39	Ladderback Bar p47	Croft p15
Farn Door Wine Server p47	Fdinburgh Hutch p17	Oxford Server p33	Buxton p11	Grove p23		BAR STOOLS	Edinburgh p17
Bristol Server p9	Farmhouse Server p19	Oxford Hutch p33	Cleveland p13	London p27		Econici Cour PH	Farmhouse p19
Bristol Hutch p9	Grove Server p23	Timber Ridge Buffet p37	Croft p15	Manchester p21		TTTTTTTTTTTTTTTTTTTTTTTTTTTTTTTTTTTTTT	Golden Gate p21
Image: NotesBuxton Server p11	London Server p27	Timber Ridge Server p37	Edinburgh p17	Dxford p33		The tal Base p41	Kowan p25





Ladderback p7



AL

Windsor p11

London p27



Manchester p29



Mission p7



Oxford p33



Stretford p35

NOTE: Items appearing in catalog multiple times are listed with page number of first appearance.

PUB & BAR COLLECTIONS







Almanzo p7



Farmhouse p19





 Bridgeport Bar p47

Brooklyn Pub p45

hurs hur

Grant Bar p49

Kings Bridge Bar p51



DINING COLLECTIONS





Oxford p33

Bristol p9

Golden Gate p21







Buxton p11

Stretford p35



Grove p23







Cleveland p13

Kowan p25







Croft p15









Edinburgh p17

































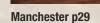















London p27



















Dining Collections

If only barns could talk

It all started a century or two ago. Trees were cut down manually-with axes. Then from the timbers the hefty beams and boards were cut.

It was a similar process for all the buildings on the homestead: house, barns and sheds or outbuildings. Everything was hand cut and structured using the tried and true mortise and tenon system. Many of the buildings stood for a century or more.

Today, with less farming and as these buildings continue to age some are restored close to their original state and others are felled or disassembled piece by piece, so that as much as possible, the precious natural resource-the wood, can be reclaimed.

After the structure is disassembled, the lumber is hauled to the lumber handling yard where it undergoes a cleaning and drying process. All the lumber is run under a metal detector twice where the nails are marked and removed, then stacked for drying.

It is then kiln-dried to 7% moisture and also to exterminate all the bugs and insects as the lumber moves closer to being useable for handcrafted reclaimed barnwood furniture.

The barnwood process is an excellent green way to preserve the old and vintage and give the precious natural resource-wood-a second life.



Stain Options Standard Colors BASE PRICE

Includes any OCS and FC Stains





OCS Medium



Creek Slate R-R





#3 Glaze

Clear

Premium Colors ADD 15%





Windswept

Includes any two-tones, glazes, paints and custom finishing.

Caring for details ON DOORS & DRAWERS



Full Extension Drawer Slides are standard. They extend fully (beyond the front of the chest), for easy access to the whole drawer. Undermount soft close slides available upon request.



Tandem Plus Blumotion Soft Close Undermount Drawer Slides are available.

Soft Close

Door Hinge.



Reverse Raised Panel Door. Breadboard Door.

Added Value

If desired, Nail and Knot Holes can be filled with Epoxy for a smoother user experience.

Caring for details ON TABLES



Equalizer slides are designed for pedestal base tables. The gear track causes them to open in both directions at the same time balancing the weight evenly.



Jngeared track



Our hefty Corner brace Removable Leg System. Standard on all leg tables.



Lever lock. Installed on all Extendable Tables for easy side

access.









styles in this catalog is two. Specify with or without skirt.



Hand Hewn Edge Chamfer Edge at 45 degrees

Tabletop

Edge Options

Mission Roundover

Mission Roundover

This edge is most

shown on all tops

in this catalog.

popular and

with Hand Worn Corner

Two leaf storage with ungeared track.



Standard **Table Heights**

Dining height: 30" Counter height: 36" Bar height: 42"

Almanzo Dining Collection



42" W x 60"L x 30"H Table Shown in Clear

Reclaiming the American Landmark





Item #235-LAC Ladderback Arm Chair



ITEM #222-1346 #222-1358 #222-1370 #222-1382 #222-1394



Almanzo Solid Top 42"W x 72"L x 30"H

DESCRIPTION

42" x 60" Solid Top 42" x 72" Solid Top 42" x 84" Solid Top 42" x 96" Solid Top



tem #115-42722L o Extendable Top 42"W x 72"L x 30"H

ITEM	DESCRIPTION
#115-42542L	42" x 54" 2 L-12", 2 L w/Skirt (stores 2 L)
#115-42544L	42" x 54" 4 L-12", 2 L w/Skirt, 2 L w/o Skirt (stores 2 L)
#115-42602L	42" x 60" 2 L-12", 2 L w/Skirt (stores 2 L)
#115-42604L	42" x 60" 4 L-12", 2 L w/Skirt, 2 L w/o Skirt (stores 2 L)
#115-42662L	42" x 66" 2 L-12", 2 L w/Skirt (stores 2 L)
#115-42664L	42" x 66" 4 L-12", 2 L w/Skirt, 2 L w/o Skirt (stores 2 L)
#115-42722L	42" x 72" 2 L-12", 2 L w/Skirt (stores 2 L)
#115-42724L	42" x 72" 4 L-12", 2 L w/Skirt, 2 L w/o Skirt (stores 2 L)





24"W x 22"D x 41-3/4"H



Item #235-LSC Ladderback Side Chair 19-1/2"W x 22"D x 41-3/4"H

ITEM

#225-4795

#225-59107



Item #231-MAC **Mission Arm Chair** 24"W x 22"D x 41-3/4"H

59" Extends to 108"

DESCRIPTION

47" to 95" Bench

59" to 107" Bench

#225-60120 60" to 120" Bench



Item #231-MSC **Mission Side Chair** 19-1/2"W x 22"D x 41-3/4"H



Item #211-382160 Almanzo Wine Server 38"H x 21"D x 60"W



Item #211-402263 Almanzo Buffet 40"H x 22"D x 63"W





Item #222-1370 Almanzo Bench 13"W x 70"L x 18"H

DESCRIPTION

- 46" Bench 58" Bench
- 70" Bench
- 82" Bench
- 94" Bench

Item #225-59108 Extend-a-Bench

If only barns could talk

It all started a century or two ago. Trees were cut down manually-with axes. Then from the timbers the hefty beams and boards were cut.

It was a similar process for all the buildings on the homestead: house, barns and sheds or outbuildings. Everything was hand cut and structured using the tried and true mortise and tenon system. Many of the buildings stood for a century or more.

Today, with less farming and as these buildings continue to age some are restored close to their original state and others are felled or disassembled piece by piece, so that as much as possible, the precious natural resource-the wood, can be reclaimed.

After the structure is disassembled, the lumber is hauled to the lumber handling yard where it undergoes a cleaning and drying process. All the lumber is run under a metal detector twice where the nails are marked and removed, then stacked for drying.

It is then kiln-dried to 7% moisture and also to exterminate all the bugs and insects as the lumber moves closer to being useable for handcrafted reclaimed barnwood furniture.

The barnwood process is an excellent green way to preserve the old and vintage and give the precious natural resource-wood-a second life.



Stain Options Standard Colors BASE PRICE

Includes any OCS and FC Stains





OCS Medium



Creek Slate R-R





#3 Glaze

Clear

Premium Colors ADD 15%





Windswept

Includes any two-tones, glazes, paints and custom finishing.

Caring for details ON DOORS & DRAWERS



Full Extension Drawer Slides are standard. They extend fully (beyond the front of the chest), for easy access to the whole drawer. Undermount soft close slides available upon request.



Tandem Plus Blumotion Soft Close Undermount Drawer Slides are available.

Soft Close

Door Hinge.



Reverse Raised Panel Door. Breadboard Door.

Added Value

If desired, Nail and Knot Holes can be filled with Epoxy for a smoother user experience.

Caring for details ON TABLES



Equalizer slides are designed for pedestal base tables. The gear track causes them to open in both directions at the same time balancing the weight evenly.



Jngeared track



Our hefty Corner brace Removable Leg System. Standard on all leg tables.



Lever lock. Installed on all Extendable Tables for easy side

access.









styles in this catalog is two. Specify with or without skirt.



Mission Roundover with Hand Worn Corner This edge is most popular and shown on all tops in this catalog. Hand Hewn Edge

Mission Roundover

Tabletop

Edge Options

Chamfer Edge at 45 degrees

Two leaf storage with ungeared track.

Standard **Table Heights**

Dining height: 30" Counter height: 36" Bar height: 42"

Bristol Dining Collection



42" W x 84"L x 30"H Table Shown in #3 Glaze

Reclaiming the American Landmark



ITEM #154-4260 #154-4272 #154-4284 #154-4296



Item #237-BAC Bristol Arm Chair 24"W x 22"D x 41-3/4"H



ITEM #224-1348 #224-1360 #224-1372 #224-1384 #224-1396

Item #154-4284 **Bristol Solid Top** 42"W x 84"L x 30"H

DESCRIPTION

- 42" x 60" Solid Top
- 42" x 72" Solid Top
- 42" x 84" Solid Top
- 42" x 96" Solid Top





DESCRIPTION

- 48" Bench
- 60" Bench
- 72" Bench
- 84" Bench
- 96" Bench

#155-42542L	42" x 54" 2 L-12", 2 L w/Skirt (stores 2 L)
#155-42544L	42" x 54" 4 L-12", 2 L w/Skirt, 2 L w/o Skirt (stores 2 L)
#155-42602L	42" x 60" 2 L-12", 2 L w/Skirt (stores 2 L)
#155-42604L	42" x 60" 4 L-12", 2 L w/Skirt, 2 L w/o Skirt (stores 2 L)
#155-42662L	42" x 66" 2 L-12", 2 L w/Skirt (stores 2 L)
#155-42664L	42" x 66" 4 L-12", 2 L w/Skirt, 2 L w/o Skirt (stores 2 L)
#155-42722L	42" x 72" 2 L-12", 2 L w/Skirt (stores 2 L)
#155-42724L	42" x 72" 4 L-12", 2 L w/Skirt, 2 L w/o Skirt (stores 2 L)

DESCRIPTION

ITEM



Item #201-362264 Bristol Server 36"H x 22"D x 64"W



Item #155-42722L

Bristol Extendable Top

42"W x 72"L x 30"H

Item #201-842264 **Bristol Hutch** with Shiplap Back and Mirror 84"H x 22"D x 64"W



If only barns could talk

It all started a century or two ago. Trees were cut down manually-with axes. Then from the timbers the hefty beams and boards were cut.

It was a similar process for all the buildings on the homestead: house, barns and sheds or outbuildings. Everything was hand cut and structured using the tried and true mortise and tenon system. Many of the buildings stood for a century or more.

Today, with less farming and as these buildings continue to age some are restored close to their original state and others are felled or disassembled piece by piece, so that as much as possible, the precious natural resource-the wood, can be reclaimed.

After the structure is disassembled, the lumber is hauled to the lumber handling yard where it undergoes a cleaning and drying process. All the lumber is run under a metal detector twice where the nails are marked and removed, then stacked for drying.

It is then kiln-dried to 7% moisture and also to exterminate all the bugs and insects as the lumber moves closer to being useable for handcrafted reclaimed barnwood furniture.

The barnwood process is an excellent green way to preserve the old and vintage and give the precious natural resource-wood-a second life.



Stain Options Standard Colors BASE PRICE

Includes any OCS and FC Stains





OCS Medium



Creek Slate R-R





#3 Glaze

Clear

Premium Colors ADD 15%





Windswept

Includes any two-tones, glazes, paints and custom finishing.

Caring for details ON DOORS & DRAWERS



Full Extension Drawer Slides are standard. They extend fully (beyond the front of the chest), for easy access to the whole drawer. Undermount soft close slides available upon request.



Tandem Plus Blumotion Soft Close Undermount Drawer Slides are available.

Soft Close

Door Hinge.



Reverse Raised Panel Door. Breadboard Door.

Added Value

If desired, Nail and Knot Holes can be filled with Epoxy for a smoother user experience.

Caring for details ON TABLES



Equalizer slides are designed for pedestal base tables. The gear track causes them to open in both directions at the same time balancing the weight evenly.



Jngeared track



Our hefty Corner brace Removable Leg System. Standard on all leg tables.



Lever lock. Installed on all Extendable Tables for easy side

access.









styles in this catalog is two. Specify with or without skirt.



with Hand Worn Corner This edge is most popular and shown on all tops in this catalog. Hand Hewn

Mission Roundover

Tabletop

Edge Options

Mission Roundover

Edge

Chamfer Edge at 45 degrees



Two leaf storage with ungeared track.

Standard **Table Heights**

Dining height: 30" Counter height: 36" Bar height: 42"

Buxton Dining Collection



42"W x 72"L x 30"H Table Shown in #3 Glaze

Reclaiming the American Landmark



#147-4272 #147-4284 #147-4296



Item #246-WSC Windsor Side Chair



ITEM #228-1348 #228-1360 #228-1372 #228-1384 #228-1396

Item #147-4272 **Buxton Solid Top** 42"W x 72"L x 30"H

DESCRIPTION

42" x 60" Solid Top

42" x 72" Solid Top

42" x 84" Solid Top

42" x 96" Solid Top





#148-42542L	42" x 54" 2 L-12", 2 L w/Skirt (stores 2 L)
#148-42544L	42" x 54" 4 L-12", 2 L w/Skirt, 2 L w/o Skirt (stores 2 L)
#148-42602L	42" x 60" 2 L-12", 2 L w/Skirt (stores 2 L)
#148-42604L	42" x 60" 4 L-12", 2 L w/Skirt, 2 L w/o Skirt (stores 2 L)
#148-42662L	42" x 66" 2 L-12", 2 L w/Skirt (stores 2 L)
#148-42664L	42" x 66" 4 L-12", 2 L w/Skirt, 2 L w/o Skirt (stores 2 L)
#148-42722L	42" x 72" 2 L-12", 2 L w/Skirt (stores 2 L)
#148-42724L	42" x 72" 4 L-12", 2 L w/Skirt, 2 L w/o Skirt (stores 2 L)

DESCRIPTION

Item #237-BAC **Bristol Arm Chair**

Item #237-BSC **Bristol Side Chair** 19-1/2"W x 22"D x 41-3/4"H 24"W x 22"D x 41-3/4"H 19-1/2"W x 22"D x 41-3/4"H

ITEM



Item #228-1372 Buxton Bench 13"W x 72"L x 18"H

DESCRIPTION

48" Bench

- 60" Bench
- 72" Bench
- 84" Bench
- 96" Bench



Item #148-42722L

Buxton Extendable Top

42"W x 72"L x 30"H

Item #209-3620560 Buxton Server 36"H x 20-1/2"D x 60"W



If only barns could talk

It all started a century or two ago. Trees were cut down manually-with axes. Then from the timbers the hefty beams and boards were cut.

It was a similar process for all the buildings on the homestead: house, barns and sheds or outbuildings. Everything was hand cut and structured using the tried and true mortise and tenon system. Many of the buildings stood for a century or more.

Today, with less farming and as these buildings continue to age some are restored close to their original state and others are felled or disassembled piece by piece, so that as much as possible, the precious natural resource-the wood, can be reclaimed.

After the structure is disassembled, the lumber is hauled to the lumber handling yard where it undergoes a cleaning and drying process. All the lumber is run under a metal detector twice where the nails are marked and removed, then stacked for drying.

It is then kiln-dried to 7% moisture and also to exterminate all the bugs and insects as the lumber moves closer to being useable for handcrafted reclaimed barnwood furniture.

The barnwood process is an excellent green way to preserve the old and vintage and give the precious natural resource-wood-a second life.



Stain Options Standard Colors BASE PRICE

Includes any OCS and FC Stains





OCS Medium



Creek Slate R-R





#3 Glaze

Clear

Premium Colors ADD 15%





Windswept

Includes any two-tones, glazes, paints and custom finishing.

Caring for details ON DOORS & DRAWERS



Full Extension Drawer Slides are standard. They extend fully (beyond the front of the chest), for easy access to the whole drawer. Undermount soft close slides available upon request.



Tandem Plus Blumotion Soft Close Undermount Drawer Slides are available.

Soft Close

Door Hinge.



Reverse Raised Panel Door. Breadboard Door.

Added Value

If desired, Nail and Knot Holes can be filled with Epoxy for a smoother user experience.

Caring for details ON TABLES



Equalizer slides are designed for pedestal base tables. The gear track causes them to open in both directions at the same time balancing the weight evenly.



Jngeared track



Our hefty Corner brace Removable Leg System. Standard on all leg tables.



Lever lock. Installed on all Extendable Tables for easy side

access.









styles in this catalog is two. Specify with or without skirt.



Mission Roundover vith Hand Worn Corner This edge is most popular and shown on all tops in this catalog.

Mission Roundover

Tabletop

Edge Options

Hand Hewn Edge

Chamfer Edge at 45 degrees



Two leaf storage with ungeared track.

Standard **Table Heights**

Dining height: 30" Counter height: 36"

Bar height: 42"



Cleveland Dining Collection



42"W x 72"L x 30"H Table Shown in Clear

Reclaiming the American Landmark



ITEM #138-4260 #138-4272 **42" x 72" Solid Top** #138-4284 #138-4296 **42" x 96" Solid Top**



Item #235-LAC Ladderback Arm Chair 24"W x 22"D x 41-3/4"H



ITEM #221-1348 #221-1360 #221-1372 #221-1384 #221-1396



Cleveland Solid Top 42"W x 72"L x 30"H

Item #139-42722L **Cleveland Extendable Top** 42"W x 72"L x 30"H

ITEM	DESCRIPTION
#139-42542L	42" x 54" 2 L-12", 2 L w/Skirt (stores 2 L)
#139-42544L	42" x 54" 4 L-12", 2 L w/Skirt, 2 L w/o Skirt (stores 2 L)
#139-42602L	42" x 60" 2 L-12", 2 L w/Skirt (stores 2 L)
#139-42604L	42" x 60" 4 L-12", 2 L w/Skirt, 2 L w/o Skirt (stores 2 L)
#139-42662L	42" x 66" 2 L-12", 2 L w/Skirt (stores 2 L)
#139-42664L	42" x 66" 4 L-12", 2 L w/Skirt, 2 L w/o Skirt (stores 2 L)
#139-42722L	42" x 72" 2 L-12", 2 L w/Skirt (stores 2 L)
#139-42724L	42" x 72" 4 L-12", 2 L w/Skirt, 2 L w/o Skirt (stores 2 L)



DESCRIPTION

42" x 60" Solid Top

42" x 84" Solid Top







Item #221-1372 Cleveland Bench 13"W x 72"L x 18"H

DESCRIPTION

- 48" Bench
- 60" Bench
- 72" Bench
- 84" Bench
- 96" Bench



Item #211-402263 Almanzo Buffet 40"H x 22"D x 63"W



If only barns could talk

It all started a century or two ago. Trees were cut down manually-with axes. Then from the timbers the hefty beams and boards were cut.

It was a similar process for all the buildings on the homestead: house, barns and sheds or outbuildings. Everything was hand cut and structured using the tried and true mortise and tenon system. Many of the buildings stood for a century or more.

Today, with less farming and as these buildings continue to age some are restored close to their original state and others are felled or disassembled piece by piece, so that as much as possible, the precious natural resource-the wood, can be reclaimed.

After the structure is disassembled, the lumber is hauled to the lumber handling yard where it undergoes a cleaning and drying process. All the lumber is run under a metal detector twice where the nails are marked and removed, then stacked for drying.

It is then kiln-dried to 7% moisture and also to exterminate all the bugs and insects as the lumber moves closer to being useable for handcrafted reclaimed barnwood furniture.

The barnwood process is an excellent green way to preserve the old and vintage and give the precious natural resource-wood-a second life.



Stain Options Standard Colors BASE PRICE

Includes any OCS and FC Stains





OCS Medium



Creek Slate R-R





#3 Glaze

Clear

Premium Colors ADD 15%





Windswept

Includes any two-tones, glazes, paints and custom finishing.

Caring for details ON DOORS & DRAWERS



Full Extension Drawer Slides are standard. They extend fully (beyond the front of the chest), for easy access to the whole drawer. Undermount soft close slides available upon request.



Tandem Plus Blumotion Soft Close Undermount Drawer Slides are available.

Soft Close

Door Hinge.



Reverse Raised Panel Door. Breadboard Door.

Added Value

If desired, Nail and Knot Holes can be filled with Epoxy for a smoother user experience.

Caring for details ON TABLES



Equalizer slides are designed for pedestal base tables. The gear track causes them to open in both directions at the same time balancing the weight evenly.



Jngeared track.



Our hefty Corner brace Removable Leg System. Standard on all leg tables.



Lever lock. Installed on all Extendable Tables for easy side

access.









styles in this catalog is two. Specify with or without skirt.



Mission Roundover vith Hand Worn Corner This edge is most popular and shown on all tops in this catalog. Hand Hewn Edge

Tabletop

Edge Options

Mission Roundover

Chamfer Edge at 45 degrees

Two leaf storage with ungeared track.



Standard **Table Heights**

Dining height: 30" Counter height: 36" Bar height: 42"

Croft Dining Collection



42"W x 72"L x 30"H Table Shown in Onyx Base/Clear Top

Reclaiming the American Landmark



ITEM #151-4260 #151-4272 #151-4284 #151-4296



Item #233-CACR Croft Arm Chair (Onyx) 24"W x 22"D x 41-3/4"H



ITEM #225-1348 #225-1360 #225-1372 #225-1384 #225-1396

Croft Solid Top 42"W x 72"L x 30"H

DESCRIPTION

- 42" x 60" Solid Top
- 42" x 72" Solid Top
- 42" x 84" Solid Top
- 42" x 96" Solid Top





DESCRIPTION

- 48" Bench
- 60" Bench
- 72" Bench
- 84" Bench
- 96" Bench



Item #152-42602L **Croft Extendable Top** 42"W x 60"L x 30"H

ITEM	DESCRIPTION
#152-42542L	42" x 54" 2 L-12", 2 L w/Skirt (stores 2 L)
#152-42544L	42" x 54" 4 L-12", 2 L w/Skirt, 2 L w/o Skirt (stores 2 L)
#152-42602L	42" x 60" 2 L-12", 2 L w/Skirt (stores 2 L)
#152-42604L	42" x 60" 4 L-12", 2 L w/Skirt, 2 L w/o Skirt (stores 2 L)
#152-42662L	42" x 66" 2 L-12", 2 L w/Skirt (stores 2 L)
#152-42664L	42" x 66" 4 L-12", 2 L w/Skirt, 2 L w/o Skirt (stores 2 L)
#152-42722L	42" x 72" 2 L-12", 2 L w/Skirt (stores 2 L)
#152-42724L	42" x 72" 4 L-12", 2 L w/Skirt, 2 L w/o Skirt (stores 2 L)



Item #212-3620560 **Croft Server** 36"H x 20-1/2"D x 60"W



If only barns could talk

It all started a century or two ago. Trees were cut down manually-with axes. Then from the timbers the hefty beams and boards were cut.

It was a similar process for all the buildings on the homestead: house, barns and sheds or outbuildings. Everything was hand cut and structured using the tried and true mortise and tenon system. Many of the buildings stood for a century or more.

Today, with less farming and as these buildings continue to age some are restored close to their original state and others are felled or disassembled piece by piece, so that as much as possible, the precious natural resource-the wood, can be reclaimed.

After the structure is disassembled, the lumber is hauled to the lumber handling yard where it undergoes a cleaning and drying process. All the lumber is run under a metal detector twice where the nails are marked and removed, then stacked for drying.

It is then kiln-dried to 7% moisture and also to exterminate all the bugs and insects as the lumber moves closer to being useable for handcrafted reclaimed barnwood furniture.

The barnwood process is an excellent green way to preserve the old and vintage and give the precious natural resource-wood-a second life.



Stain Options Standard Colors BASE PRICE

Includes any OCS and FC Stains





OCS Medium



Creek Slate R-R





#3 Glaze

Clear

Premium Colors ADD 15%





Windswept

Includes any two-tones, glazes, paints and custom finishing.

Caring for details ON DOORS & DRAWERS



Full Extension Drawer Slides are standard. They extend fully (beyond the front of the chest), for easy access to the whole drawer. Undermount soft close slides available upon request.



Tandem Plus Blumotion Soft Close Undermount Drawer Slides are available.

Soft Close

Door Hinge.



Reverse Raised Panel Door. Breadboard Door.

Added Value

If desired, Nail and Knot Holes can be filled with Epoxy for a smoother user experience.

Caring for details ON TABLES



Equalizer slides are designed for pedestal base tables. The gear track causes them to open in both directions at the same time balancing the weight evenly.



Jngeared track.



Our hefty Corner brace Removable Leg System. Standard on all leg tables.



Lever lock. Installed on all Extendable Tables for easy side

access.









styles in this catalog is two. Specify with or without skirt.



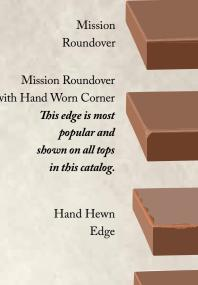
Two leaf storage with ungeared track.



Standard **Table Heights**

Dining height: 30" Counter height: 36" Bar height: 42"

Tabletop Edge Options



Chamfer Edge at 45 degrees

Edinburgh Dining Collection



42"W x 72"L x 30"H Table Shown in Clear

Reclaiming the American Landmark



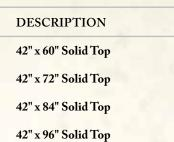
ITEM #153-4260 #153-4272 #153-4284 #153-4296



Item #240-EAC Edinburgh Arm Chair 24"W x 22"D x 41-3/4"H



ITEM #229-1346 #229-1358 #229-1370 #229-1382 #229-1394







DESCRIPTION

- 46" Bench
- 58" Bench
- 70" Bench
- 82" Bench
- 94" Bench



Item #153-42722L Edinburgh Extendable Top 42"W x 72"L x 30"H

ITEM	DESCRIPTION
#153-42542L	42" x 54" 2 L-12", 2 L w/Skirt (stores 2 L)
#153-42544L	42" x 54" 4 L-12", 2 L w/Skirt, 2 L w/o Skirt (stores 2 L)
#153-42602L	42" x 60" 2 L-12", 2 L w/Skirt (stores 2 L)
#153-42604L	42" x 60" 4 L-12", 2 L w/Skirt, 2 L w/o Skirt (stores 2 L)
#153-42662L	42" x 66" 2 L-12", 2 L w/Skirt (stores 2 L)
#153-42664L	42" x 66" 4 L-12", 2 L w/Skirt, 2 L w/o Skirt (stores 2 L)
#153-42722L	42" x 72" 2 L-12", 2 L w/Skirt (stores 2 L)
#153-42724L	42" x 72" 4 L-12", 2 L w/Skirt, 2 L w/o Skirt (stores 2 L)



Item #209-362055975 Edinburgh Server 36"H x 20-1/2"D x 59-3/4"W



Item #209-832055975 Edinburgh Hutch 83"H x 20-1/2"D x 59-3/4"W



If only barns could talk

It all started a century or two ago. Trees were cut down manually-with axes. Then from the timbers the hefty beams and boards were cut.

It was a similar process for all the buildings on the homestead: house, barns and sheds or outbuildings. Everything was hand cut and structured using the tried and true mortise and tenon system. Many of the buildings stood for a century or more.

Today, with less farming and as these buildings continue to age some are restored close to their original state and others are felled or disassembled piece by piece, so that as much as possible, the precious natural resource-the wood, can be reclaimed.

After the structure is disassembled, the lumber is hauled to the lumber handling yard where it undergoes a cleaning and drying process. All the lumber is run under a metal detector twice where the nails are marked and removed, then stacked for drying.

It is then kiln-dried to 7% moisture and also to exterminate all the bugs and insects as the lumber moves closer to being useable for handcrafted reclaimed barnwood furniture.

The barnwood process is an excellent green way to preserve the old and vintage and give the precious natural resource-wood-a second life.



Stain Options Standard Colors BASE PRICE

Includes any OCS and FC Stains





OCS Medium



Creek Slate R-R





#3 Glaze

Clear

Premium Colors ADD 15%





Windswept

Includes any two-tones, glazes, paints and custom finishing.

Caring for details ON DOORS & DRAWERS



Full Extension Drawer Slides are standard. They extend fully (beyond the front of the chest), for easy access to the whole drawer. Undermount soft close slides available upon request.



Tandem Plus Blumotion Soft Close Undermount Drawer Slides are available.

Soft Close

Door Hinge.



Reverse Raised Panel Door. Breadboard Door.

Added Value

If desired, Nail and Knot Holes can be filled with Epoxy for a smoother user experience.

Caring for details ON TABLES



Equalizer slides are designed for pedestal base tables. The gear track causes them to open in both directions at the same time balancing the weight evenly.



Jngeared track



Our hefty Corner brace Removable Leg System. Standard on all leg tables.



Lever lock. Installed on all Extendable Tables for easy side

access.









styles in this catalog is two. Specify with or without skirt.



in this catalog. Hand Hewn Edge

45 degrees

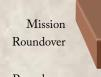


Two leaf storage with ungeared track.

Standard **Table Heights**

Dining height: 30" Counter height: 36" Bar height: 42"

Tabletop Edge Options



Mission Roundover with Hand Worn Corner This edge is most popular and shown on all tops

> Chamfer Edge at



42"W x 72"L x 30"H Table Shown in Distressed Pearl/Clear Top

Reclaiming the American Landmark



Quick Ship

If specified on order, all items on this page can be ready to ship in twelve days.

Quick Ship colors available on Farmhouse Dining **Collection**:

SOLID COLORS

- Clear
- Distressed Pearl
- Provincial
- #3 Glaze

2-TONE COLORS

- Distressed Pearl / Clear
- Distressed Pearl / #3 Glaze



ITEM #121-4260 #121-4272 #121-4284 #121-4296



Item #243-FHAC Farmhouse Arm Chair



ITEM #223-1345 #223-1357 #223-1369 #223-1381 #223-1393



Farmhouse Solid Top 42"W x 72"L x 30"H

DESCRIPTION

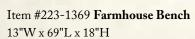
- 42" x 60" Solid Top
- 42" x 72" Solid Top
- 42" x 84" Solid Top
- 42" x 96" Solid Top





24"W x 22"D x 41-3/4"H

Item #243-FHSC Farmhouse Side Chair 19-1/2"W x 22"D x 41-3/4"H



DESCRIPTION

- 45" Bench
- 57" Bench
- 69" Bench
- 81" Bench
- 93" Bench



Item #123-42722L Farmhouse Extendable Top 42"W x 72"L x 30"H

ITEM	DESCRIPTION
#123-42542L	42" x 54" 2 L-12", 2 L w/Skirt (stores 2 L)
#123-42544L	42" x 54" 4 L-12", 2 L w/Skirt, 2 L w/o Skirt (stores 2 L)
#123-42602L	42" x 60" 2 L-12", 2 L w/Skirt (stores 2 L)
#123-42604L	42" x 60" 4 L-12", 2 L w/Skirt, 2 L w/o Skirt (stores 2 L)
#123-42662L	42" x 66" 2 L-12", 2 L w/Skirt (stores 2 L)
#123-42664L	42" x 66" 4 L-12", 2 L w/Skirt, 2 L w/o Skirt (stores 2 L)
#123-42722L	42" x 72" 2 L-12", 2 L w/Skirt (stores 2 L)
#123-42724L	42" x 72" 4 L-12", 2 L w/Skirt, 2 L w/o Skirt (stores 2 L)



Item #210-362460 **Farmhouse Server** 36"H x 24"D x 60"W



If only barns could talk

It all started a century or two ago. Trees were cut down manually-with axes. Then from the timbers the hefty beams and boards were cut.

It was a similar process for all the buildings on the homestead: house, barns and sheds or outbuildings. Everything was hand cut and structured using the tried and true mortise and tenon system. Many of the buildings stood for a century or more.

Today, with less farming and as these buildings continue to age some are restored close to their original state and others are felled or disassembled piece by piece, so that as much as possible, the precious natural resource-the wood, can be reclaimed.

After the structure is disassembled, the lumber is hauled to the lumber handling yard where it undergoes a cleaning and drying process. All the lumber is run under a metal detector twice where the nails are marked and removed, then stacked for drying.

It is then kiln-dried to 7% moisture and also to exterminate all the bugs and insects as the lumber moves closer to being useable for handcrafted reclaimed barnwood furniture.

The barnwood process is an excellent green way to preserve the old and vintage and give the precious natural resource-wood-a second life.



Stain Options Standard Colors BASE PRICE

Includes any OCS and FC Stains





OCS Medium



Creek Slate R-R





#3 Glaze

Clear

Premium Colors ADD 15%





Windswept

Includes any two-tones, glazes, paints and custom finishing.

Caring for details ON DOORS & DRAWERS



Full Extension Drawer Slides are standard. They extend fully (beyond the front of the chest), for easy access to the whole drawer. Undermount soft close slides available upon request.



Tandem Plus Blumotion Soft Close Undermount Drawer Slides are available.

Soft Close

Door Hinge.



Reverse Raised Panel Door. Breadboard Door.

Added Value

If desired, Nail and Knot Holes can be filled with Epoxy for a smoother user experience.

Caring for details ON TABLES



Equalizer slides are designed for pedestal base tables. The gear track causes them to open in both directions at the same time balancing the weight evenly.



Jngeared track



Our hefty Corner brace Removable Leg System. Standard on all leg tables.



Lever lock. Installed on all Extendable Tables for easy side

access.









styles in this catalog is two. Specify with or without skirt.



Roundover Mission Roundover with Hand Worn Corner This edge is most popular and shown on all tops in this catalog. Hand Hewn Edge

Mission

Tabletop

Edge Options

Chamfer Edge at 45 degrees

Two leaf storage with ungeared track.



Standard **Table Heights**

Dining height: 30" Counter height: 36" Bar height: 42"

Golden Gate Dining Collection



42"W x 72"L x 30"H Table Shown in Black Metal/Clear Top

Reclaiming the American Landmark



Item #232-GGAC Golden Gate Arm Chair 24"W x 22"D x 41-3/4"H



ITEM #230-1348 #230-1360 #230-1372 #230-1384 #230-1396



	Item #16	1-4272
Golden	Gate Sol	lid Top
42"V	V x 72"L:	x 30"H

ITEM	DESCRIPTION
#161-4260	42" x 60" Solid Top
#161-4272	42" x 72" Solid Top
#161-4284	42" x 84" Solid Top
#161-4296	42" x 96" Solid Top



Item #232-GGSC Golden Gate Side Chair 19-1/2"W x 22"D x 41-3/4"H

DESCRIPTION

- 48" Bench
- 60" Bench
- 72" Bench
- 84" Bench
- 96" Bench



Item #204-362055975 Manchester Server (Ebony/Clear) 36"H x 20-1/2"D x 59-3/4"W



Item #204-832055975 Manchester Hutch (Ebony/Clear) 83"H x 20-1/2"D x 59-3/4"W



If only barns could talk

It all started a century or two ago. Trees were cut down manually-with axes. Then from the timbers the hefty beams and boards were cut.

It was a similar process for all the buildings on the homestead: house, barns and sheds or outbuildings. Everything was hand cut and structured using the tried and true mortise and tenon system. Many of the buildings stood for a century or more.

Today, with less farming and as these buildings continue to age some are restored close to their original state and others are felled or disassembled piece by piece, so that as much as possible, the precious natural resource-the wood, can be reclaimed.

After the structure is disassembled, the lumber is hauled to the lumber handling yard where it undergoes a cleaning and drying process. All the lumber is run under a metal detector twice where the nails are marked and removed, then stacked for drying.

It is then kiln-dried to 7% moisture and also to exterminate all the bugs and insects as the lumber moves closer to being useable for handcrafted reclaimed barnwood furniture.

The barnwood process is an excellent green way to preserve the old and vintage and give the precious natural resource-wood-a second life.



Stain Options Standard Colors BASE PRICE

Includes any OCS and FC Stains





OCS Medium



Creek Slate R-R





#3 Glaze

Clear

Premium Colors ADD 15%





Windswept

Includes any two-tones, glazes, paints and custom finishing.

Caring for details ON DOORS & DRAWERS



Full Extension Drawer Slides are standard. They extend fully (beyond the front of the chest), for easy access to the whole drawer. Undermount soft close slides available upon request.



Tandem Plus Blumotion Soft Close Undermount Drawer Slides are available.

Soft Close

Door Hinge.



Reverse Raised Panel Door. Breadboard Door.

Added Value

If desired, Nail and Knot Holes can be filled with Epoxy for a smoother user experience.

Caring for details ON TABLES



Equalizer slides are designed for pedestal base tables. The gear track causes them to open in both directions at the same time balancing the weight evenly.



Jngeared track



Our hefty Corner brace Removable Leg System. Standard on all leg tables.



Lever lock. Installed on all Extendable Tables for easy side

access.









styles in this catalog is two. Specify with or without skirt.



Mission Roundover vith Hand Worn Corner This edge is most popular and shown on all tops in this catalog.

Mission Roundover

Tabletop

Edge Options

Hand Hewn Edge

> Chamfer Edge at 45 degrees



Two leaf storage with ungeared track.

Standard **Table Heights**

Dining height: 30" Counter height: 36" Bar height: 42"

K1001 BRUSHED MIDRELT INTO T AVERTHERN



Grove Dining Collection



42"W x 72"L x 30"H Table Shown in Clear

Reclaiming the American Landmark



ITEM #141-4260 #141-4272 #141-4284 #141-4296



Item #235-LAC Ladderback Arm Chair 24"W x 22"D x 41-3/4"H



ITEM #227-1348 #227-1360 #227-1372 #227-1384 #227-1396

Item #141-4272 Grove Solid Top 42"W x 72"L x 30"H

DESCRIPTION

- 42" x 60" Solid Top
- 42" x 72" Solid Top
- 42" x 84" Solid Top
- 42" x 96" Solid Top





Item #235-LSC Ladderback Side Chair 19-1/2"W x 22"D x 41-3/4"H



Item #227-1372 Grove Bench 13"W x 72"L x 18"H

- DESCRIPTION
- 48" Bench
- 60" Bench
- 72" Bench
- 84" Bench
- 96" Bench



Item #143-42722L Grove Extendable Top 42"W x 72"L x 30"H

ITEM	DESCRIPTION
#143-42542L	42" x 54" 2 L-12", 2 L w/Skirt (stores 2 L)
#143-42544L	42" x 54" 4 L-12", 2 L w/Skirt, 2 L w/o Skirt (stores 2 L)
#143-42602L	42" x 60" 2 L-12", 2 L w/Skirt (stores 2 L)
#143-42604L	42" x 60" 4 L-12", 2 L w/Skirt, 2 L w/o Skirt (stores 2 L)
#143-42662L	42" x 66" 2 L-12", 2 L w/Skirt (stores 2 L)
#143-42664L	42" x 66" 4 L-12", 2 L w/Skirt, 2 L w/o Skirt (stores 2 L)
#143-42722L	42" x 72" 2 L-12", 2 L w/Skirt (stores 2 L)
#143-42724L	42" x 72" 4 L-12", 2 L w/Skirt, 2 L w/o Skirt (stores 2 L)



Item #201-3620560 **Grove Server** 36"H x 20-1/2"D x 60"W



If only barns could talk

It all started a century or two ago. Trees were cut down manually-with axes. Then from the timbers the hefty beams and boards were cut.

It was a similar process for all the buildings on the homestead: house, barns and sheds or outbuildings. Everything was hand cut and structured using the tried and true mortise and tenon system. Many of the buildings stood for a century or more.

Today, with less farming and as these buildings continue to age some are restored close to their original state and others are felled or disassembled piece by piece, so that as much as possible, the precious natural resource-the wood, can be reclaimed.

After the structure is disassembled, the lumber is hauled to the lumber handling yard where it undergoes a cleaning and drying process. All the lumber is run under a metal detector twice where the nails are marked and removed, then stacked for drying.

It is then kiln-dried to 7% moisture and also to exterminate all the bugs and insects as the lumber moves closer to being useable for handcrafted reclaimed barnwood furniture.

The barnwood process is an excellent green way to preserve the old and vintage and give the precious natural resource-wood-a second life.



Stain Options Standard Colors BASE PRICE

Includes any OCS and FC Stains





OCS Medium



Creek Slate R-R





#3 Glaze

Clear

Premium Colors ADD 15%





Windswept

Includes any two-tones, glazes, paints and custom finishing.

Caring for details ON DOORS & DRAWERS



Full Extension Drawer Slides are standard. They extend fully (beyond the front of the chest), for easy access to the whole drawer. Undermount soft close slides available upon request.



Tandem Plus Blumotion Soft Close Undermount Drawer Slides are available.

Soft Close

Door Hinge.



Reverse Raised Panel Door. Breadboard Door.

Added Value

If desired, Nail and Knot Holes can be filled with Epoxy for a smoother user experience.

Caring for details ON TABLES



Equalizer slides are designed for pedestal base tables. The gear track causes them to open in both directions at the same time balancing the weight evenly.



Jngeared track



Our hefty Corner brace Removable Leg System. Standard on all leg tables.



Lever lock. Installed on all Extendable Tables for easy side

access.









styles in this catalog is two. Specify with or without skirt.



in this catalog. Hand Hewn Edge Chamfer

Edge at

45 degrees

Tabletop

Edge Options

Mission Roundover

Mission Roundover

This edge is most

shown on all tops

popular and

with Hand Worn Corner

Two leaf storage with ungeared track.



Standard **Table Heights**

Dining height: 30" Counter height: 36" Bar height: 42"

Kowan Dining Collection



48"W x 48"L x 30"H Table Shown in White with Black Glaze/#3 Glaze

Reclaiming the American Landmark



ITEM #177-4242 #177-4848



Item #237-KSC

Item #177-4848 Kowan Solid Top 48"W x 48"L x 30"H

DESCRIPTION

42" x 42" Solid Top

48" x 48" Solid Top

Kowan Side Chair 19-1/2"W x 22"D x 41-3/4"H

	Q	
	and a	Item #177-42423L Kowan Extendable Top
		48"W x 48"L x 30"H
ITEM	DESCRIPTION	
#177-42421L	42x42 1 L-12", 1 L w/Skirt (stores 0 L)	
#177-42422L	42x42 2 L-12", 2 L w/Skirt (stores 0 L)	

#177-42423L 42x42 3 L-12", 2 L w/Skirt, 1 L w/o Skirt (stores 0 L) #177-42424L 42x42 4 L-12", 2 L w/Skirt, 2 L w/o Skirt (stores 0 L)

- #177-48481L 48x481L-12", 1Lw/Skirt (stores 0L)
- #177-48482L 48x48 2 L-12", 2 L w/Skirt (stores 0 L)
- #177-48483L 48x48 3 L-12", 2 L w/Skirt, 1 L w/o Skirt (stores 0 L)
- #177-48484L 48x48 4 L-12", 2 L w/Skirt, 2 L w/o Skirt (stores 0 L)



Item #210-362460 **Farmhouse Server** 36"H x 24"D x 60"W



If only barns could talk

It all started a century or two ago. Trees were cut down manually-with axes. Then from the timbers the hefty beams and boards were cut.

It was a similar process for all the buildings on the homestead: house, barns and sheds or outbuildings. Everything was hand cut and structured using the tried and true mortise and tenon system. Many of the buildings stood for a century or more.

Today, with less farming and as these buildings continue to age some are restored close to their original state and others are felled or disassembled piece by piece, so that as much as possible, the precious natural resource-the wood, can be reclaimed.

After the structure is disassembled, the lumber is hauled to the lumber handling yard where it undergoes a cleaning and drying process. All the lumber is run under a metal detector twice where the nails are marked and removed, then stacked for drying.

It is then kiln-dried to 7% moisture and also to exterminate all the bugs and insects as the lumber moves closer to being useable for handcrafted reclaimed barnwood furniture.

The barnwood process is an excellent green way to preserve the old and vintage and give the precious natural resource-wood-a second life.



Stain Options Standard Colors BASE PRICE

Includes any OCS and FC Stains





OCS Medium



Creek Slate R-R





#3 Glaze

Clear

Premium Colors ADD 15%





Windswept

Includes any two-tones, glazes, paints and custom finishing.

Caring for details ON DOORS & DRAWERS



Full Extension Drawer Slides are standard. They extend fully (beyond the front of the chest), for easy access to the whole drawer. Undermount soft close slides available upon request.



Tandem Plus Blumotion Soft Close Undermount Drawer Slides are available.

Soft Close

Door Hinge.



Reverse Raised Panel Door. Breadboard Door.

Added Value

If desired, Nail and Knot Holes can be filled with Epoxy for a smoother user experience.

Caring for details ON TABLES



Equalizer slides are designed for pedestal base tables. The gear track causes them to open in both directions at the same time balancing the weight evenly.



Jngeared track



Our hefty Corner brace Removable Leg System. Standard on all leg tables.



Lever lock. Installed on all Extendable Tables for easy side

access.









styles in this catalog is two. Specify with or without skirt.



in this catalog. Edge

Two leaf storage with ungeared track.



Standard **Table Heights**

Dining height: 30" Counter height: 36" Bar height: 42"

Tabletop Edge Options

Mission Roundover

Mission Roundover with Hand Worn Corner This edge is most popular and shown on all tops

Hand Hewn

Chamfer Edge at 45 degrees





42"W x 72"L x 30"H Table Shown in Ebony/Creek Slate Top

Reclaiming the American Landmark



Quick Ship

If specified on order, all items on this page can be ready to ship in twelve days.

Quick Ship colors available on London Dining Collection:

SOLID COLORS

- Clear
- Creek Slate
- Provincial
- #3 Glaze

2-TONE COLORS

- Ebony / Creek Slate
- Ebony / Clear



ITEM #157-4260 #157-4272 #157-4284 #157-4296



Item #244-LAC London Arm Chair



ITEM #257-1346 #257-1358 #257-1370 #257-1382 #257-1394

Item #157-4272 London Solid Top 42"W x 72"L x 30"H

DESCRIPTION

- 42" x 60" Solid Top
- 42" x 72" Solid Top
- 42" x 84" Solid Top
- 42" x 96" Solid Top





24"W x 22"D x 41-3/4"H





Item #257-1370 London Bench 13"W x 70"L x 18"H

DESCRIPTION

- 46" Bench
- 58" Bench
- 70" Bench
- 82" Bench
- 94" Bench



London Extendable Top 42"W x 72"L x 30"H

ITEM	DESCRIPTION
#157-42542L	42" x 54" 2 L-12", 2 L w/Skirt (stores 2 L)
#157-42544L	42" x 54" 4 L-12", 2 L w/Skirt, 2 L w/o Skirt (stores 2 L)
#157-42602L	42" x 60" 2 L-12", 2 L w/Skirt (stores 2 L)
#157-42604L	42" x 60" 4 L-12", 2 L w/Skirt, 2 L w/o Skirt (stores 2 L)
#157-42662L	42" x 66" 2 L-12", 2 L w/Skirt (stores 2 L)
#157-42664L	42" x 66" 4 L-12", 2 L w/Skirt, 2 L w/o Skirt (stores 2 L)
#157-42722L	42" x 72" 2 L-12", 2 L w/Skirt (stores 2 L)
#157-42724L	42" x 72" 4 L-12", 2 L w/Skirt, 2 L w/o Skirt (stores 2 L)



Item #202-3620560 London Server 36"H x 20-1/2"D x 60"W



If only barns could talk

It all started a century or two ago. Trees were cut down manually-with axes. Then from the timbers the hefty beams and boards were cut.

It was a similar process for all the buildings on the homestead: house, barns and sheds or outbuildings. Everything was hand cut and structured using the tried and true mortise and tenon system. Many of the buildings stood for a century or more.

Today, with less farming and as these buildings continue to age some are restored close to their original state and others are felled or disassembled piece by piece, so that as much as possible, the precious natural resource-the wood, can be reclaimed.

After the structure is disassembled, the lumber is hauled to the lumber handling yard where it undergoes a cleaning and drying process. All the lumber is run under a metal detector twice where the nails are marked and removed, then stacked for drying.

It is then kiln-dried to 7% moisture and also to exterminate all the bugs and insects as the lumber moves closer to being useable for handcrafted reclaimed barnwood furniture.

The barnwood process is an excellent green way to preserve the old and vintage and give the precious natural resource-wood-a second life.



Stain Options Standard Colors BASE PRICE

Includes any OCS and FC Stains





OCS Medium



Creek Slate R-R





#3 Glaze

Clear

Premium Colors ADD 15%





Windswept

Includes any two-tones, glazes, paints and custom finishing.

Caring for details ON DOORS & DRAWERS



Full Extension Drawer Slides are standard. They extend fully (beyond the front of the chest), for easy access to the whole drawer. Undermount soft close slides available upon request.



Tandem Plus Blumotion Soft Close Undermount Drawer Slides are available.

Soft Close

Door Hinge.



Reverse Raised Panel Door. Breadboard Door.

Added Value

If desired, Nail and Knot Holes can be filled with Epoxy for a smoother user experience.

Caring for details ON TABLES



Equalizer slides are designed for pedestal base tables. The gear track causes them to open in both directions at the same time balancing the weight evenly.



Jngeared track.



Our hefty Corner brace Removable Leg System. Standard on all leg tables.



Lever lock. Installed on all Extendable Tables for easy side

access.









styles in this catalog is two. Specify with or without skirt.



Mission Roundover with Hand Worn Corner This edge is most popular and shown on all tops in this catalog. Hand Hewn

Mission Roundover

Tabletop

Edge Options

Chamfer Edge at 45 degrees

Edge

Two leaf storage with ungeared track.



Standard **Table Heights**

Dining height: 30" Counter height: 36" Bar height: 42"

Manchester Dining Collection



42"W x 72"L x 30"H Table Shown in Ebony/Clear Top

Reclaiming the American Landmark



ITEM #156-4260 #156-4272 #156-4284 #156-4296



Item #242-MAC Manchester Arm Chair 24"W x 22"D x 41-3/4"H



ITEM #230-1346 #230-1358 #230-1370 #230-1382 #230-1394



Manchester Solid Top 42"W x 72"L x 30"H

DESCRIPTION

- 42" x 60" Solid Top
- 42" x 72" Solid Top
- 42" x 84" Solid Top
- 42" x 96" Solid Top



Item #242-MSC Manchester Side Chair 19-1/2"W x 22"D x 41-3/4"H



Item #230-1370 Manchester Bench 13"W x 70"L x 18"H

- DESCRIPTION
- 46" Bench
- 58" Bench
- 70" Bench
- 82" Bench
- 94" Bench



Item #156-42722L Manchester Extendable Top 42"W x 72"L x 30"H

ITEM	DESCRIPTION
#156-42542L	42" x 54" 2 L-12", 2 L w/Skirt (stores 2 L)
#156-42544L	42" x 54" 4 L-12", 2 L w/Skirt, 2 L w/o Skirt (stores 2 L)
#156-42602L	42" x 60" 2 L-12", 2 L w/Skirt (stores 2 L)
#156-42604L	42" x 60" 4 L-12", 2 L w/Skirt, 2 L w/o Skirt (stores 2 L)
#156-42662L	42" x 66" 2 L-12", 2 L w/Skirt (stores 2 L)
#156-42664L	42" x 66" 4 L-12", 2 L w/Skirt, 2 L w/o Skirt (stores 2 L)
#156-42722L	42" x 72" 2 L-12", 2 L w/Skirt (stores 2 L)
#156-42724L	42" x 72" 4 L-12", 2 L w/Skirt, 2 L w/o Skirt (stores 2 L)



Item #204-362055975 Manchester Server (Ebony/Clear) 36"H x 20-1/2"D x 59-3/4"W



Item #204-832055975 Manchester Hutch (Ebony/Clear) 83"H x 20-1/2"D x 59-3/4"W



If only barns could talk

It all started a century or two ago. Trees were cut down manually-with axes. Then from the timbers the hefty beams and boards were cut.

It was a similar process for all the buildings on the homestead: house, barns and sheds or outbuildings. Everything was hand cut and structured using the tried and true mortise and tenon system. Many of the buildings stood for a century or more.

Today, with less farming and as these buildings continue to age some are restored close to their original state and others are felled or disassembled piece by piece, so that as much as possible, the precious natural resource-the wood, can be reclaimed.

After the structure is disassembled, the lumber is hauled to the lumber handling yard where it undergoes a cleaning and drying process. All the lumber is run under a metal detector twice where the nails are marked and removed, then stacked for drying.

It is then kiln-dried to 7% moisture and also to exterminate all the bugs and insects as the lumber moves closer to being useable for handcrafted reclaimed barnwood furniture.

The barnwood process is an excellent green way to preserve the old and vintage and give the precious natural resource-wood-a second life.



Stain Options Standard Colors BASE PRICE

Includes any OCS and FC Stains





OCS Medium



Creek Slate R-R





#3 Glaze

Clear

Premium Colors ADD 15%





Windswept

Includes any two-tones, glazes, paints and custom finishing.

Caring for details ON DOORS & DRAWERS



Full Extension Drawer Slides are standard. They extend fully (beyond the front of the chest), for easy access to the whole drawer. Undermount soft close slides available upon request.



Tandem Plus Blumotion Soft Close Undermount Drawer Slides are available.

Soft Close

Door Hinge.



Reverse Raised Panel Door. Breadboard Door.

Added Value

If desired, Nail and Knot Holes can be filled with Epoxy for a smoother user experience.

Caring for details ON TABLES



Equalizer slides are designed for pedestal base tables. The gear track causes them to open in both directions at the same time balancing the weight evenly.



Jngeared track.



Our hefty Corner brace Removable Leg System. Standard on all leg tables.



Lever lock. Installed on all Extendable Tables for easy side

access.









styles in this catalog is two. Specify with or without skirt.



Chamfer Edge at 45 degrees



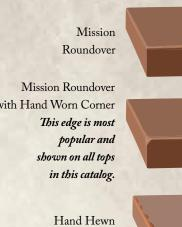
Two leaf storage with ungeared track.



Standard **Table Heights**

Dining height: 30" Counter height: 36" Bar height: 42"

Tabletop Edge Options



Edge



48"W x 48"L x 30"H Table Shown in Clear

Reclaiming the American Landmark



ITEM

#117-4242

#117-4848

Item #231-MSC **Mission Side Chair** 19-1/2"W x 22"D x 41-3/4"H

Item #117-484830 Norwich Solid Top 48"W x 48"L x 30"H

DESCRIPTION

42" x 42" Solid Top 48" x 48" Solid Top





Item #117-48482L
Norwich Extendable Top
48"W x 48"L x 30"H

ITEM	DESCRIPTION
#117-42421L	42x42 1 L-12", 1 L w/Skirt (stores 0 L)
#117-42422L	42x42 2 L-12", 2 L w/Skirt (stores 0 L)
#117-42423L	42x42 3 L-12", 2 L w/Skirt, 1 L w/o Skirt (stores 0 L)
#117-42424L	42x42 4 L-12", 2 L w/Skirt, 1 L w/o Skirt (stores 0 L)
#117-48481L	48x48 1 L-12", 1 L w/Skirt (stores 0 L)
#117-48482L	48x48 2 L-12", 2 L w/Skirt (stores 0 L)
#117-48483L	48x48 3 L-12", 2 L w/Skirt, 1 L w/o Skirt (stores 0 L)
#117-48484L	48x48 4 L-12", 2 L w/Skirt, 2 L w/o Skirt (stores 0 L)



Item #201-3620560 **Grove Server** 36"H x 20-1/2"D x 60"W



If only barns could talk

It all started a century or two ago. Trees were cut down manually-with axes. Then from the timbers the hefty beams and boards were cut.

It was a similar process for all the buildings on the homestead: house, barns and sheds or outbuildings. Everything was hand cut and structured using the tried and true mortise and tenon system. Many of the buildings stood for a century or more.

Today, with less farming and as these buildings continue to age some are restored close to their original state and others are felled or disassembled piece by piece, so that as much as possible, the precious natural resource-the wood, can be reclaimed.

After the structure is disassembled, the lumber is hauled to the lumber handling yard where it undergoes a cleaning and drying process. All the lumber is run under a metal detector twice where the nails are marked and removed, then stacked for drying.

It is then kiln-dried to 7% moisture and also to exterminate all the bugs and insects as the lumber moves closer to being useable for handcrafted reclaimed barnwood furniture.

The barnwood process is an excellent green way to preserve the old and vintage and give the precious natural resource-wood-a second life.



Stain Options Standard Colors BASE PRICE

Includes any OCS and FC Stains





OCS Medium



Creek Slate R-R





#3 Glaze

Clear

Premium Colors ADD 15%





Windswept

Includes any two-tones, glazes, paints and custom finishing.

Caring for details ON DOORS & DRAWERS



Full Extension Drawer Slides are standard. They extend fully (beyond the front of the chest), for easy access to the whole drawer. Undermount soft close slides available upon request.



Tandem Plus Blumotion Soft Close Undermount Drawer Slides are available.

Soft Close

Door Hinge.



Reverse Raised Panel Door. Breadboard Door.

Added Value

If desired, Nail and Knot Holes can be filled with Epoxy for a smoother user experience.

Caring for details ON TABLES



Equalizer slides are designed for pedestal base tables. The gear track causes them to open in both directions at the same time balancing the weight evenly.



Jngeared track.



Our hefty Corner brace Removable Leg System. Standard on all leg tables.



Lever lock. Installed on all Extendable Tables for easy side

access.









styles in this catalog is two. Specify with or without skirt.



Hand Hewn Edge Chamfer

Two leaf storage with ungeared track.



Standard **Table Heights**

Dining height: 30" Counter height: 36" Bar height: 42"

Tabletop Edge Options



Mission Roundover with Hand Worn Corner This edge is most popular and shown on all tops

in this catalog.

Edge at 45 degrees





42"W x 72"L x 30"H Table Shown in Provincial

Oxford Dining Collection

Reclaiming the American Landmark



Quick Ship

If specified on order, all items on this page can be ready to ship in twelve days.

Quick Ship colors available on Oxford Dining Collection:

SOLID COLORS

- Clear
- Creek Slate
- Provincial
- #3 Glaze

2-TONE COLORS

- Ebony / Creek Slate
- Ebony / Clear



ITEM #153-4260 #153-4272 #153-4284 #153-4296



Item #249-OAC **Oxford Arm Chair** 24"W x 22"D x 41-3/4"H



ITEM #262-1346 #262-1358 #262-1370 #262-1382 #262-1394



Item #153-4272 Oxford Solid Top 42"W x 72"L x 30"H

Item #153-42722L **Oxford Extendable Top** 42"W x 72"L x 30"H

ITEM	DESCRIPTION
#153-42542L	42" x 54" 2 L-12", 2 L w/Skirt (stores 2 L)
#153-42544L	42" x 54" 4 L-12", 2 L w/Skirt, 2 L w/o Skirt (stores 2 L)
#153-42602L	42" x 60" 2 L-12", 2 L w/Skirt (stores 2 L)
#153-42604L	42" x 60" 4 L-12", 2 L w/Skirt, 2 L w/o Skirt (stores 2 L)
#153-42662L	42" x 66" 2 L-12", 2 L w/Skirt (stores 2 L)
#153-42664L	42" x 66" 4 L-12", 2 L w/Skirt, 2 L w/o Skirt (stores 2 L)
#153-42722L	42" x 72" 2 L-12", 2 L w/Skirt (stores 2 L)
#153-42724L	42" x 72" 4 L-12", 2 L w/Skirt, 2 L w/o Skirt (stores 2 L)



- 42" x 60" Solid Top
- 42" x 72" Solid Top
- 42" x 84" Solid Top
- 42" x 96" Solid Top





Item #249-OSC **Oxford Side Chair** 19-1/2"W x 22"D x 41-3/4"H

- DESCRIPTION
- 46" Bench
- 58" Bench
- 70" Bench
- 82" Bench
- 94" Bench



Item #213-362055975 Oxford Server 36"H x 20-1/2"D x 59-3/4"W



Item #213-832055975 Oxford Hutch 83"H x 20-1/2"D x 59-3/4"W



If only barns could talk

It all started a century or two ago. Trees were cut down manually-with axes. Then from the timbers the hefty beams and boards were cut.

It was a similar process for all the buildings on the homestead: house, barns and sheds or outbuildings. Everything was hand cut and structured using the tried and true mortise and tenon system. Many of the buildings stood for a century or more.

Today, with less farming and as these buildings continue to age some are restored close to their original state and others are felled or disassembled piece by piece, so that as much as possible, the precious natural resource-the wood, can be reclaimed.

After the structure is disassembled, the lumber is hauled to the lumber handling yard where it undergoes a cleaning and drying process. All the lumber is run under a metal detector twice where the nails are marked and removed, then stacked for drying.

It is then kiln-dried to 7% moisture and also to exterminate all the bugs and insects as the lumber moves closer to being useable for handcrafted reclaimed barnwood furniture.

The barnwood process is an excellent green way to preserve the old and vintage and give the precious natural resource-wood-a second life.



Stain Options Standard Colors BASE PRICE

Includes any OCS and FC Stains





OCS Medium



Creek Slate R-R





#3 Glaze

Clear

Premium Colors ADD 15%





Windswept

Includes any two-tones, glazes, paints and custom finishing.

Caring for details ON DOORS & DRAWERS



Full Extension Drawer Slides are standard. They extend fully (beyond the front of the chest), for easy access to the whole drawer. Undermount soft close slides available upon request.



Tandem Plus Blumotion Soft Close Undermount Drawer Slides are available.

Soft Close

Door Hinge.



Reverse Raised Panel Door. Breadboard Door.

Added Value

If desired, Nail and Knot Holes can be filled with Epoxy for a smoother user experience.

Caring for details ON TABLES



Equalizer slides are designed for pedestal base tables. The gear track causes them to open in both directions at the same time balancing the weight evenly.



Jngeared track



Our hefty Corner brace Removable Leg System. Standard on all leg tables.



Lever lock. Installed on all Extendable Tables for easy side

access.









styles in this catalog is two. Specify with or without skirt.



popular and shown on all tops in this catalog. Hand Hewn Edge

Tabletop

Edge Options

Mission Roundover

Mission Roundover

This edge is most

with Hand Worn Corner

Chamfer Edge at 45 degrees



Two leaf storage with ungeared track.

Standard **Table Heights**

Dining height: 30" Counter height: 36" Bar height: 42"

Stretford Dining Collection



42"W x 72"L x 30"H Table Shown in Clear

Reclaiming the American Landmark



Quick Ship

If specified on order, all items on this page can be ready to ship in twelve days.

Quick Ship colors available on Stretford Dining Collection

SOLID COLORS

- Clear
- Tavern
- Provincial
- #3 Glaze

2-TONE COLORS

- Ebony / Creek Slate
- Ebony / Clear



ITEM #112-4260 #112-4272 #112-4284 #112-4296



Item #247-SAC Stretford Arm Chair 24"W x 22"D x 41-3/4"H



ITEM #258-1348 #258-1360 #258-1372 #258-1384 #258-1396

Item #112-4272 Stretford Solid Top 42"W x 72"L x 30"H

DESCRIPTION

- 42" x 60" Solid Top
- 42" x 72" Solid Top
- 42" x 84" Solid Top
- 42" x 96" Solid Top





DESCRIPTION

- 48" Bench
- 60" Bench
- 72" Bench
- 84" Bench
- 96" Bench

#112-42542L	42" x 54" 2 L-12", 2 L w/Skirt (stores 2 L)
#112-42544L	42" x 54" 4 L-12", 2 L w/Skirt, 2 L w/o Skirt (stores 2 L)
#112-42602L	42" x 60" 2 L-12", 2 L w/Skirt (stores 2 L)
#112-42604L	42" x 60" 4 L-12", 2 L w/Skirt, 2 L w/o Skirt (stores 2 L)
#112-42662L	42" x 66" 2 L-12", 2 L w/Skirt (stores 2 L)
#112-42664L	42" x 66" 4 L-12", 2 L w/Skirt, 2 L w/o Skirt (stores 2 L)
#112-42722L	42" x 72" 2 L-12", 2 L w/Skirt (stores 2 L)
#112-42724L	42" x 72" 4 L-12", 2 L w/Skirt, 2 L w/o Skirt (stores 2 L)

DESCRIPTION

ITEM



Item #209-362055975 Edinburgh Server 36"H x 20-1/2"D x 59-3/4"W



Item #112-42722L

42"W x 72"L x 30"H

Stretford Extendable Top

Item #209-832055975 Edinburgh Hutch 83"H x 20-1/2"D x 59-3/4"W



If only barns could talk

It all started a century or two ago. Trees were cut down manually-with axes. Then from the timbers the hefty beams and boards were cut.

It was a similar process for all the buildings on the homestead: house, barns and sheds or outbuildings. Everything was hand cut and structured using the tried and true mortise and tenon system. Many of the buildings stood for a century or more.

Today, with less farming and as these buildings continue to age some are restored close to their original state and others are felled or disassembled piece by piece, so that as much as possible, the precious natural resource-the wood, can be reclaimed.

After the structure is disassembled, the lumber is hauled to the lumber handling yard where it undergoes a cleaning and drying process. All the lumber is run under a metal detector twice where the nails are marked and removed, then stacked for drying.

It is then kiln-dried to 7% moisture and also to exterminate all the bugs and insects as the lumber moves closer to being useable for handcrafted reclaimed barnwood furniture.

The barnwood process is an excellent green way to preserve the old and vintage and give the precious natural resource-wood-a second life.



Stain Options Standard Colors BASE PRICE

Includes any OCS and FC Stains





OCS Medium



Creek Slate R-R





#3 Glaze

Clear

Premium Colors ADD 15%





Windswept

Includes any two-tones, glazes, paints and custom finishing.

Caring for details ON DOORS & DRAWERS



Full Extension Drawer Slides are standard. They extend fully (beyond the front of the chest), for easy access to the whole drawer. Undermount soft close slides available upon request.



Tandem Plus Blumotion Soft Close Undermount Drawer Slides are available.

Soft Close

Door Hinge.



Reverse Raised Panel Door. Breadboard Door.

Added Value

If desired, Nail and Knot Holes can be filled with Epoxy for a smoother user experience.

Caring for details ON TABLES



Equalizer slides are designed for pedestal base tables. The gear track causes them to open in both directions at the same time balancing the weight evenly.



Jngeared track



Our hefty Corner brace Removable Leg System. Standard on all leg tables.



Lever lock. Installed on all Extendable Tables for easy side

access.









styles in this catalog is two. Specify with or without skirt.



in this catalog. Hand Hewn Edge



Two leaf storage with ungeared track.

Standard **Table Heights**

Dining height: 30" Counter height: 36" Bar height: 42"

Tabletop Edge Options



with Hand Worn Corner This edge is most popular and shown on all tops

> Chamfer Edge at 45 degrees

Timber Ridge Dining Collection



42"W x 60"L x 30"H Table Shown in Clear

Reclaiming the American Landmark



ITEM #131-4260 #131-4272 #131-4284 #131-4296



Item #231-MAC Mission Arm Chair



ITEM #229-1346 #229-1358 #229-137 #229-1382 #229-1394



Item #131-4260 Timber Ridge Solid Top 42"W x 60"L x 30"H

DESCRIPTION

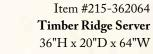
- 42" x 60" Solid Top
- 42" x 72" Solid Top
- 42" x 84" Solid Top
- 42" x 96" Solid Top



24"W x 22"D x 41-3/4"H



Item #231-MSC **Mission Side Chair** 19-1/2"W x 22"D x 41-3/4"H







Item #229-1370 Edinburgh Bench 13"W x 70"L x 18"H

- DESCRIPTION
- 46" Bench
- 58" Bench
- 70" Bench
- 82" Bench
- 94" Bench



Item #133-42602L Timber Ridge Extendable Top 42"W x 60"L x 30"H

ITEM	DESCRIPTION
#133-42542L	42" x 54" 2 L-12", 2 L w/Skirt (stores 2 L)
#133-42544L	42" x 54" 4 L-12", 2 L w/Skirt, 2 L w/o Skirt (stores 2 L)
#133-42602L	42" x 60" 2 L-12", 2 L w/Skirt (stores 2 L)
#133-42604L	42" x 60" 4 L-12", 2 L w/Skirt, 2 L w/o Skirt (stores 2 L)
#133-42662L	42" x 66" 2 L-12", 2 L w/Skirt (stores 2 L)
#133-42664L	42" x 66" 4 L-12", 2 L w/Skirt, 2 L w/o Skirt (stores 2 L)
#133-42722L	42" x 72" 2 L-12", 2 L w/Skirt (stores 2 L)
#133-42724L	42" x 72" 4 L-12", 2 L w/Skirt, 2 L w/o Skirt (stores 2 L)

Timber Ridge Server 36"H x 20"D x 64"W



Item #215-362060 **Timber Ridge Buffet** 36"H x 20"D x 60"W



If only barns could talk

It all started a century or two ago. Trees were cut down manually-with axes. Then from the timbers the hefty beams and boards were cut.

It was a similar process for all the buildings on the homestead: house, barns and sheds or outbuildings. Everything was hand cut and structured using the tried and true mortise and tenon system. Many of the buildings stood for a century or more.

Today, with less farming and as these buildings continue to age some are restored close to their original state and others are felled or disassembled piece by piece, so that as much as possible, the precious natural resource-the wood, can be reclaimed.

After the structure is disassembled, the lumber is hauled to the lumber handling yard where it undergoes a cleaning and drying process. All the lumber is run under a metal detector twice where the nails are marked and removed, then stacked for drying.

It is then kiln-dried to 7% moisture and also to exterminate all the bugs and insects as the lumber moves closer to being useable for handcrafted reclaimed barnwood furniture.

The barnwood process is an excellent green way to preserve the old and vintage and give the precious natural resource-wood-a second life.



Stain Options Standard Colors BASE PRICE

Includes any OCS and FC Stains





OCS Medium



Creek Slate R-R





#3 Glaze

Clear

Premium Colors ADD 15%





Windswept

Includes any two-tones, glazes, paints and custom finishing.

Caring for details ON DOORS & DRAWERS



Full Extension Drawer Slides are standard. They extend fully (beyond the front of the chest), for easy access to the whole drawer. Undermount soft close slides available upon request.



Tandem Plus Blumotion Soft Close Undermount Drawer Slides are available.

Soft Close

Door Hinge.



Reverse Raised Panel Door. Breadboard Door.

Added Value

If desired, Nail and Knot Holes can be filled with Epoxy for a smoother user experience.

Caring for details ON TABLES



Equalizer slides are designed for pedestal base tables. The gear track causes them to open in both directions at the same time balancing the weight evenly.



Jngeared track



Our hefty Corner brace Removable Leg System. Standard on all leg tables.



Lever lock. Installed on all Extendable Tables for easy side

access.









styles in this catalog is two. Specify with or without skirt.



Two leaf storage with ungeared track.



Standard **Table Heights**

Dining height: 30" Counter height: 36" Bar height: 42"

Tabletop Edge Options

Mission Roundover

Mission Roundover vith Hand Worn Corner This edge is most popular and shown on all tops in this catalog.

> Hand Hewn Edge

> > Chamfer Edge at 45 degrees



42"W x 72"L x 30"H Table Shown in Clear

Reclaiming the American Landmark



ITEM #113-4260 #113-4284 #113-4296



Item #245-VAC Vienna Arm Chair 24"W x 22"D x 41-3/4"H



ITEM #259-1348 #259-1360 #259-1372 #259-1384 #259-1396

Vienna Solid Top 42"W x 72"L x 30"H

DESCRIPTION

- 42" x 60" Solid Top
- #113-4272 **42" x 72" Solid Top**
 - 42" x 84" Solid Top
 - 42" x 96" Solid Top





Item #245-VSC Vienna Side Chair 19-1/2"W x 22"D x 41-3/4"H

13"W x 72"L x 18"H

- DESCRIPTION
- 48" Bench
- 60" Bench
- 72" Bench
- 84" Bench
- 96" Bench



Item #113-42722L Vienna Extendable Top 42"W x 72"L x 30"H

ITEM	DESCRIPTION
#113-42542L	42" x 54" 2 L-12", 2 L w/Skirt (stores 2 L)
#113-42544L	42" x 54" 4 L-12", 2 L w/Skirt, 2 L w/o Skirt (stores 2 L)
#113-42602L	42" x 60" 2 L-12", 2 L w/Skirt (stores 2 L)
#113-42604L	42" x 60" 4 L-12", 2 L w/Skirt, 2 L w/o Skirt (stores 2 L)
#113-42662L	42" x 66" 2 L-12", 2 L w/Skirt (stores 2 L)
#113-42664L	42" x 66" 4 L-12", 2 L w/Skirt, 2 L w/o Skirt (stores 2 L)
#113-42722L	42" x 72" 2 L-12", 2 L w/Skirt (stores 2 L)
#113-42724L	42" x 72" 4 L-12", 2 L w/Skirt, 2 L w/o Skirt (stores 2 L)



Item #201-3620560 **Grove Server** 36"H x 20-1/2"D x 60"W



If only barns could talk

It all started a century or two ago. Trees were cut down manually-with axes. Then from the timbers the hefty beams and boards were cut.

It was a similar process for all the buildings on the homestead: house, barns and sheds or outbuildings. Everything was hand cut and structured using the tried and true mortise and tenon system. Many of the buildings stood for a century or more.

Today, with less farming and as these buildings continue to age some are restored close to their original state and others are felled or disassembled piece by piece, so that as much as possible, the precious natural resource-the wood, can be reclaimed.

After the structure is disassembled, the lumber is hauled to the lumber handling yard where it undergoes a cleaning and drying process. All the lumber is run under a metal detector twice where the nails are marked and removed, then stacked for drying.

It is then kiln-dried to 7% moisture and also to exterminate all the bugs and insects as the lumber moves closer to being useable for handcrafted reclaimed barnwood furniture.

The barnwood process is an excellent green way to preserve the old and vintage and give the precious natural resource-wood-a second life.



Stain Options Standard Colors BASE PRICE

Includes any OCS and FC Stains





OCS Medium



R-R Creek Slate





#3 Glaze

Clear

Premium Colors ADD 15%





Windswept

Includes any two-tones, glazes, paints and custom finishing.

Caring for details ON DOORS & DRAWERS



Full Extension Drawer Slides are standard. They extend fully (beyond the front of the chest), for easy access to the whole drawer. Undermount soft close slides available upon request.



Tandem Plus Blumotion Soft Close Undermount Drawer Slides are available.

Soft Close

Door Hinge.



Reverse Raised Panel Door. Breadboard Door.

Added Value

If desired, Nail and Knot Holes can be filled with Epoxy for a smoother user experience.

Caring for details ON TABLES



Equalizer slides are designed for pedestal base tables. The gear track causes them to open in both directions at the same time balancing the weight evenly.



Ungeared track.



Our hefty Corner brace Removable Leg System. Standard on all leg tables.



Lever lock. Installed on all Extendable Tables for easy side

access.









styles in this catalog is two. Specify with or without skirt.



with Hand Worn Corner This edge is most popular and shown on all tops in this catalog. Hand Hewn Edge

Tabletop

Edge Options

Mission Roundover

Mission Roundover

Chamfer Edge at 45 degrees



Two leaf storage with ungeared track.

Standard **Table Heights**

Dining height: 30" Counter height: 36" Bar height: 42"

K1005 MILGHED NICKE H 1/91L

Avenue Pub Collection



42"W x 42"L x 36"H Table Shown in Clear

Reclaiming the American Landmark



Item #178-424236 Avenue Pub 42"W x 42"L x 36"H



Item #271-LS24 Bar Stool with Leather Seat 24" Height

See Leather Options on page 2.

Shown with Diablo Java Recycled Leather.



Item #271-BW24 **Bar Stool with Regular Seat** 24" Height



Item #271-SS24 Bar Stool with Scooped Seat 24" Height



Item #271-BWM24 Barnwood Bar Stool with Metal Base 24" Height



If only barns could talk

It all started a century or two ago. Trees were cut down manually-with axes. Then from the timbers the hefty beams and boards were cut.

It was a similar process for all the buildings on the homestead: house, barns and sheds or outbuildings. Everything was hand cut and structured using the tried and true mortise and tenon system. Many of the buildings stood for a century or more.

Today, with less farming and as these buildings continue to age some are restored close to their original state and others are felled or disassembled piece by piece, so that as much as possible, the precious natural resource-the wood, can be reclaimed.

After the structure is disassembled, the lumber is hauled to the lumber handling yard where it undergoes a cleaning and drying process. All the lumber is run under a metal detector twice where the nails are marked and removed, then stacked for drying.

It is then kiln-dried to 7% moisture and also to exterminate all the bugs and insects as the lumber moves closer to being useable for handcrafted reclaimed barnwood furniture.

The barnwood process is an excellent green way to preserve the old and vintage and give the precious natural resource-wood-a second life.



Stain Options Standard Colors BASE PRICE

Includes any OCS and FC Stains





OCS Medium



R-R Creek Slate





#3 Glaze

Clear

Premium Colors ADD 15%





Windswept

Includes any two-tones, glazes, paints and custom finishing.

Caring for details ON DOORS & DRAWERS



Full Extension Drawer Slides are standard. They extend fully (beyond the front of the chest), for easy access to the whole drawer. Undermount soft close slides available upon request.



Tandem Plus Blumotion Soft Close Undermount Drawer Slides are available.

Soft Close

Door Hinge.



Reverse Raised Panel Door. Breadboard Door.

Added Value

If desired, Nail and Knot Holes can be filled with Epoxy for a smoother user experience.

Caring for details ON TABLES



Equalizer slides are designed for pedestal base tables. The gear track causes them to open in both directions at the same time balancing the weight evenly.



Ungeared track.



Our hefty Corner brace Removable Leg System. Standard on all leg tables.



Lever lock. Installed on all Extendable Tables for easy side

access.









styles in this catalog is two. Specify with or without skirt.



Mission Roundover vith Hand Worn Corner This edge is most popular and shown on all tops in this catalog. Hand Hewn Edge

Mission

Roundover

Tabletop

Edge Options

Chamfer Edge at 45 degrees



Two leaf storage with ungeared track.

Standard **Table Heights**

Dining height: 30" Counter height: 36"

Bar height: 42"

Barrel Pub Collection



42"Round x 36"H Table Shown in Clear

Reclaiming the American Landmark



Item #181-R42 Barrel Table with 42" Round Top x 36"H

Item #271-LS24 Bar Stool with Leather Padded Seat 24" Height

See Leather Options on page 2. Shown in Diablo Java Recycled Leather.



Item #271-LS24 Bar Stool with Leather Seat 24" Height

See Leather Options on page 2.

Shown with Diablo Java Recycled Leather.



Item #271-BW24 Bar Stool with Regular Seat 24" Height



Item #271-SS24 Bar Stool with Scooped Seat 24" Height



If only barns could talk

It all started a century or two ago. Trees were cut down manually-with axes. Then from the timbers the hefty beams and boards were cut.

It was a similar process for all the buildings on the homestead: house, barns and sheds or outbuildings. Everything was hand cut and structured using the tried and true mortise and tenon system. Many of the buildings stood for a century or more.

Today, with less farming and as these buildings continue to age some are restored close to their original state and others are felled or disassembled piece by piece, so that as much as possible, the precious natural resource-the wood, can be reclaimed.

After the structure is disassembled, the lumber is hauled to the lumber handling yard where it undergoes a cleaning and drying process. All the lumber is run under a metal detector twice where the nails are marked and removed, then stacked for drying.

It is then kiln-dried to 7% moisture and also to exterminate all the bugs and insects as the lumber moves closer to being useable for handcrafted reclaimed barnwood furniture.

The barnwood process is an excellent green way to preserve the old and vintage and give the precious natural resource-wood-a second life.



Stain Options Standard Colors BASE PRICE

Includes any OCS and FC Stains





OCS Medium



R-R Creek Slate





#3 Glaze

Clear

Premium Colors ADD 15%





Windswept

Includes any two-tones, glazes, paints and custom finishing.

Caring for details ON DOORS & DRAWERS



Full Extension Drawer Slides are standard. They extend fully (beyond the front of the chest), for easy access to the whole drawer. Undermount soft close slides available upon request.



Tandem Plus Blumotion Soft Close Undermount Drawer Slides are available.

Soft Close

Door Hinge.



Reverse Raised Panel Door. Breadboard Door.

Added Value

If desired, Nail and Knot Holes can be filled with Epoxy for a smoother user experience.

Caring for details ON TABLES



Equalizer slides are designed for pedestal base tables. The gear track causes them to open in both directions at the same time balancing the weight evenly.



Ungeared track.



Our hefty Corner brace Removable Leg System. Standard on all leg tables.



Lever lock. Installed on all Extendable Tables for easy side

access.









styles in this catalog is two. Specify with or without skirt.



popular and Hand Hewn Edge



Two leaf storage with ungeared track.

Standard **Table Heights**

Dining height: 30" Counter height: 36" Bar height: 42"

Tabletop Edge Options



Chamfer Edge at 45 degrees

Reclaiming the American Landmark

Brooklyn Pub Collection



42"Round x 36"H Table Shown in Black Base and Clear Top



Item #179-R4236 Brooklyn Pub Table 42" Round x 36"H

Item #271-BWM24 Barnwood Barstools with Black Metal Base



Item #271-LS24 Bar Stool with Leather Seat 24" Height

See Leather Options on page 2.

Shown with Diablo Java Recycled Leather.



Item #271-BW24 Bar Stool with Regular Seat 24" Height



Item #271-SS24 Bar Stool with Scooped Seat 24" Height



Item #271-BWM24 Barnwood Bar Stool with Metal Base 24" Height



If only barns could talk

It all started a century or two ago. Trees were cut down manually-with axes. Then from the timbers the hefty beams and boards were cut.

It was a similar process for all the buildings on the homestead: house, barns and sheds or outbuildings. Everything was hand cut and structured using the tried and true mortise and tenon system. Many of the buildings stood for a century or more.

Today, with less farming and as these buildings continue to age some are restored close to their original state and others are felled or disassembled piece by piece, so that as much as possible, the precious natural resource-the wood, can be reclaimed.

After the structure is disassembled, the lumber is hauled to the lumber handling yard where it undergoes a cleaning and drying process. All the lumber is run under a metal detector twice where the nails are marked and removed, then stacked for drying.

It is then kiln-dried to 7% moisture and also to exterminate all the bugs and insects as the lumber moves closer to being useable for handcrafted reclaimed barnwood furniture.

The barnwood process is an excellent green way to preserve the old and vintage and give the precious natural resource-wood-a second life.



Stain Options Standard Colors BASE PRICE

Includes any OCS and FC Stains





OCS Medium



Creek Slate R-R





#3 Glaze

Clear

Premium Colors ADD 15%





Windswept

Includes any two-tones, glazes, paints and custom finishing.

Caring for details ON DOORS & DRAWERS



Full Extension Drawer Slides are standard. They extend fully (beyond the front of the chest), for easy access to the whole drawer. Undermount soft close slides available upon request.



Tandem Plus Blumotion Soft Close Undermount Drawer Slides are available.

Soft Close

Door Hinge.



Reverse Raised Panel Door. Breadboard Door.

Added Value

If desired, Nail and Knot Holes can be filled with Epoxy for a smoother user experience.

Caring for details ON TABLES



Equalizer slides are designed for pedestal base tables. The gear track causes them to open in both directions at the same time balancing the weight evenly.



Jngeared track



Our hefty Corner brace Removable Leg System. Standard on all leg tables.



Lever lock. Installed on all Extendable Tables for easy side

access.









styles in this catalog is two. Specify with or without skirt.



Two leaf storage with ungeared track.



Standard **Table Heights**

Tabletop

Edge Options

Mission

Roundover

Mission Roundover

This edge is most

shown on all tops

in this catalog.

Hand Hewn

Chamfer

45 degrees

Edge at

Edge

popular and

with Hand Worn Corner

Dining height: 30" Counter height: 36" Bar height: 42"

Bridgeport Bar Collection



28"W x 72"L x 36"H Table Shown in Black Base and Clear Top

Reclaiming the American Landmark



Bar Stool with Leather Seat 24" Height See Leather Options on page 2.





Item #174-2872 Bridgeport Bar Table 28"W x 72"L x 36"H

ITEM	DESCRIPTION
#174-2860	28" x 60" x 36" Solid Top
#174-2872	28" x 72" x 36" Solid Top
#174-3260	32" x 60" x 36" Solid Top
#174-3272	32" x 72" x 36" Solid Top

Shown with Diablo Java Recycled Leather.



Item #271-SS24 Bar Stool with Scooped Seat 24" Height



Item #271-BWM24 Barnwood Bar Stool with **Metal Base** 24" Height



Item #235-BLSC Ladderback Side Chair 19-1/2"W x 22"D x 44"H



Item #271-BW24 Bar Stool with **Regular Seat** 24" Height



Item #211-362160 Barn Door Wine Server with Goblet Holders 36"H x 21"D x 60"W





Item #231-BMSC **Mission Side Chair** 19-1/2"W x 22"D x 44"H



If only barns could talk

It all started a century or two ago. Trees were cut down manually-with axes. Then from the timbers the hefty beams and boards were cut.

It was a similar process for all the buildings on the homestead: house, barns and sheds or outbuildings. Everything was hand cut and structured using the tried and true mortise and tenon system. Many of the buildings stood for a century or more.

Today, with less farming and as these buildings continue to age some are restored close to their original state and others are felled or disassembled piece by piece, so that as much as possible, the precious natural resource-the wood, can be reclaimed.

After the structure is disassembled, the lumber is hauled to the lumber handling yard where it undergoes a cleaning and drying process. All the lumber is run under a metal detector twice where the nails are marked and removed, then stacked for drying.

It is then kiln-dried to 7% moisture and also to exterminate all the bugs and insects as the lumber moves closer to being useable for handcrafted reclaimed barnwood furniture.

The barnwood process is an excellent green way to preserve the old and vintage and give the precious natural resource-wood-a second life.



Stain Options Standard Colors BASE PRICE

Includes any OCS and FC Stains





OCS Medium



R-R Creek Slate





#3 Glaze

Clear

Premium Colors ADD 15%





Windswept

Includes any two-tones, glazes, paints and custom finishing.

Caring for details ON DOORS & DRAWERS



Full Extension Drawer Slides are standard. They extend fully (beyond the front of the chest), for easy access to the whole drawer. Undermount soft close slides available upon request.



Tandem Plus Blumotion Soft Close Undermount Drawer Slides are available.

Soft Close

Door Hinge.



Reverse Raised Panel Door. Breadboard Door.

Added Value

If desired, Nail and Knot Holes can be filled with Epoxy for a smoother user experience.

Caring for details ON TABLES



Equalizer slides are designed for pedestal base tables. The gear track causes them to open in both directions at the same time balancing the weight evenly.



Jngeared track



Our hefty Corner brace Removable Leg System. Standard on all leg tables.



Lever lock. Installed on all Extendable Tables for easy side

access.









styles in this catalog is two. Specify with or without skirt.



This edge is most popular and shown on all tops in this catalog.

> Hand Hewn Edge

Tabletop

Edge Options

Mission

Roundover

Mission Roundover

with Hand Worn Corner

Chamfer Edge at 45 degrees



Two leaf storage with ungeared track.

Standard **Table Heights**

Dining height: 30" Counter height: 36"

Bar height: 42"

Grant Bar Collection



28"W x 72"L x 36"H Table Shown in Black Base and Clear Top

Reclaiming the American Landmark



Bar Stool with Leather Seat 24" Height See Leather Options on page 2.



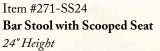


Item #171-2872 Grant Bar Table 28"W x 72"L x 36"H

ITEM	DESCRIPTION
#171-2860	28" x 60" x 36" Solid Top
#171-2872	28" x 72" x 36" Solid Top
#171-3260	32" x 60" x 36" Solid Top
#171-3272	32" x 72" x 36" Solid Top

Shown with Diablo Java Recycled Leather.







Item #271-BWM24 Barnwood Bar Stool with **Metal Base** 24" Height



Item #235-BLSC Ladderback Side Chair 19-1/2"W x 22"D x 44"H



Item #271-BW24 Bar Stool with **Regular Seat** 24" Height



Item #211-362160 Barn Door Wine Server with Goblet Holders 36"H x 21"D x 60"W



Item #231-BMSC **Mission Side Chair** 19-1/2"W x 22"D x 44"H

If only barns could talk

It all started a century or two ago. Trees were cut down manually-with axes. Then from the timbers the hefty beams and boards were cut.

It was a similar process for all the buildings on the homestead: house, barns and sheds or outbuildings. Everything was hand cut and structured using the tried and true mortise and tenon system. Many of the buildings stood for a century or more.

Today, with less farming and as these buildings continue to age some are restored close to their original state and others are felled or disassembled piece by piece, so that as much as possible, the precious natural resource-the wood, can be reclaimed.

After the structure is disassembled, the lumber is hauled to the lumber handling yard where it undergoes a cleaning and drying process. All the lumber is run under a metal detector twice where the nails are marked and removed, then stacked for drying.

It is then kiln-dried to 7% moisture and also to exterminate all the bugs and insects as the lumber moves closer to being useable for handcrafted reclaimed barnwood furniture.

The barnwood process is an excellent green way to preserve the old and vintage and give the precious natural resource-wood-a second life.



Stain Options Standard Colors BASE PRICE

Includes any OCS and FC Stains





OCS Medium



Creek Slate R-R





#3 Glaze

Clear

Premium Colors ADD 15%





Windswept

Includes any two-tones, glazes, paints and custom finishing.

Caring for details ON DOORS & DRAWERS



Full Extension Drawer Slides are standard. They extend fully (beyond the front of the chest), for easy access to the whole drawer. Undermount soft close slides available upon request.



Tandem Plus Blumotion Soft Close Undermount Drawer Slides are available.

Soft Close

Door Hinge.



Reverse Raised Panel Door. Breadboard Door.

Added Value

If desired, Nail and Knot Holes can be filled with Epoxy for a smoother user experience.

Caring for details ON TABLES



Equalizer slides are designed for pedestal base tables. The gear track causes them to open in both directions at the same time balancing the weight evenly.



Jngeared track



Our hefty Corner brace Removable Leg System. Standard on all leg tables.



Lever lock. Installed on all Extendable Tables for easy side

access.









styles in this catalog is two. Specify with or without skirt.



Hand Hewn Edge Chamfer Edge at

45 degrees

Tabletop

Edge Options

Mission

Roundover

Mission Roundover

This edge is most

shown on all tops

in this catalog.

popular and

with Hand Worn Corner

Two leaf storage with ungeared track.



Standard **Table Heights**

Dining height: 30" Counter height: 36" Bar height: 42"

Kings Bridge Bar Collection



32"W x 72"L x 36"H Table Shown in Black Base and Clear Top

Reclaiming the American Landmark



See Leather Options on page 2.



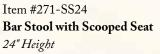


Item #172-3272 Kings Bridge Bar Table 32"W x 72"L x 36"H

ITEM	DESCRIPTION
#172-3260	32" x 60" x 36" Solid Top
#172-3272	32" x 72" x 36" Solid Top
#172-3284	32" x 84" x 36" Solid Top
#172-3296	32" x 96" x 36" Solid Top

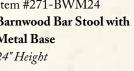
Bar Stool with Leather Seat 24" Height Shown with Diablo Java Recycled Leather.













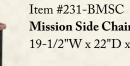


Item #271-BW24 Bar Stool with **Regular Seat** 24" Height



Item #211-362160 Barn Door Wine Server with Goblet Holders 36"H x 21"D x 60"W





Mission Side Chair 19-1/2"W x 22"D x 44"H



19-1/2"W x 22"D x 44"H

If only barns could talk

It all started a century or two ago. Trees were cut down manually-with axes. Then from the timbers the hefty beams and boards were cut.

It was a similar process for all the buildings on the homestead: house, barns and sheds or outbuildings. Everything was hand cut and structured using the tried and true mortise and tenon system. Many of the buildings stood for a century or more.

Today, with less farming and as these buildings continue to age some are restored close to their original state and others are felled or disassembled piece by piece, so that as much as possible, the precious natural resource-the wood, can be reclaimed.

After the structure is disassembled, the lumber is hauled to the lumber handling yard where it undergoes a cleaning and drying process. All the lumber is run under a metal detector twice where the nails are marked and removed, then stacked for drying.

It is then kiln-dried to 7% moisture and also to exterminate all the bugs and insects as the lumber moves closer to being useable for handcrafted reclaimed barnwood furniture.

The barnwood process is an excellent green way to preserve the old and vintage and give the precious natural resource-wood-a second life.



Stain Options Standard Colors BASE PRICE

Includes any OCS and FC Stains





OCS Medium



R-R Creek Slate





#3 Glaze

Clear

Premium Colors ADD 15%





Windswept

Includes any two-tones, glazes, paints and custom finishing.

Caring for details ON DOORS & DRAWERS



Full Extension Drawer Slides are standard. They extend fully (beyond the front of the chest), for easy access to the whole drawer. Undermount soft close slides available upon request.



Tandem Plus Blumotion Soft Close Undermount Drawer Slides are available.

Soft Close

Door Hinge.



Reverse Raised Panel Door. Breadboard Door.

Added Value

If desired, Nail and Knot Holes can be filled with Epoxy for a smoother user experience.

Caring for details ON TABLES



Equalizer slides are designed for pedestal base tables. The gear track causes them to open in both directions at the same time balancing the weight evenly.



Ungeared track



Our hefty Corner brace Removable Leg System. Standard on all leg tables.



Lever lock. Installed on all Extendable Tables for easy side

access.









styles in this catalog is two. Specify with or without skirt.



Mission Roundover with Hand Worn Corner This edge is most popular and shown on all tops in this catalog. Hand Hewn Edge

Tabletop

Edge Options

Mission

Roundover

Chamfer Edge at 45 degrees



Two leaf storage with ungeared track.

Standard **Table Heights**

Dining height: 30" Counter height: 36" Bar height: 42"

Portland Bar Collection



28"W x 72"L x 36"H Shown in Black Base and Clear Top

Reclaiming the American Landmark



Bar Stool with Leather Seat 24" Height See Leather Options on page 2. Shown with Diablo Java Recycled Leather.





Item #173-2872 Portland Bar Table 28"W x 72"L x 36"H

ITEM	DESCRIPTION
#173-2860	28" x 60" x 36" Solid Top
#173-2872	28" x 72" x 36" Solid Top
#173-3260	32" x 60" x 36" Solid Top
#173-3272	32" x 72" x 36" Solid Top



Item #271-SS24 Bar Stool with Scooped Seat 24" Height



Item #271-BWM24 Barnwood Bar Stool with **Metal Base** 24" Height



Item #235-BLSC Ladderback Side Chair 19-1/2"W x 22"D x 44"H



Item #271-BW24 Bar Stool with **Regular Seat** 24" Height



Item #211-362160 Barn Door Wine Server with Goblet Holders 36"H x 21"D x 60"W



Item #231-BMSC **Mission Side Chair** 19-1/2"W x 22"D x 44"H





Chevron p57



London Fog p61



Quincy p65



Farmhouse p59



Savannah p63



Bedroom Collections

If only barns could talk

It all started a century or two ago. Trees were cut down manually-with axes. Then from the timbers the hefty beams and boards were cut.

It was a similar process for all the buildings on the homestead: house, barns and sheds or outbuildings. Everything was hand cut and structured using the tried and true mortise and tenon system. Many of the buildings stood for a century or more.

Today, with less farming and as these buildings continue to age some are restored close to their original state and others are felled or disassembled piece by piece, so that as much as possible, the precious natural resource-the wood, can be reclaimed.

After the structure is disassembled, the lumber is hauled to the lumber handling yard where it undergoes a cleaning and drying process. All the lumber is run under a metal detector twice where the nails are marked and removed, then stacked for drying.

It is then kiln-dried to 7% moisture and also to exterminate all the bugs and insects as the lumber moves closer to being useable for handcrafted reclaimed barnwood furniture.

The barnwood process is an excellent green way to preserve the old and vintage and give the precious natural resource-wood-a second life.



Stain Options Standard Colors BASE PRICE

Includes any OCS and FC Stains





OCS Medium



Creek Slate R-R





#3 Glaze

Clear

Premium Colors ADD 15%





Windswept

Includes any two-tones, glazes, paints and custom finishing.

Caring for details ON DOORS & DRAWERS



Full Extension Drawer Slides are standard. They extend fully (beyond the front of the chest), for easy access to the whole drawer. Undermount soft close slides available upon request.



Tandem Plus Blumotion Soft Close Undermount Drawer Slides are available.

Soft Close

Door Hinge.



Reverse Raised Panel Door. Breadboard Door.

Added Value

If desired, Nail and Knot Holes can be filled with Epoxy for a smoother user experience.

Caring for details ON TABLES



Equalizer slides are designed for pedestal base tables. The gear track causes them to open in both directions at the same time balancing the weight evenly.



Jngeared track



Our hefty Corner brace Removable Leg System. Standard on all leg tables.



Lever lock. Installed on all Extendable Tables for easy side

access.









styles in this catalog is two. Specify with or without skirt.



Edge Chamfer Edge at

Two leaf storage with ungeared track.



Standard **Table Heights**

Dining height: 30" Counter height: 36"

Bar height: 42"

K1005 SRUGHED NICKE SI 1/974

Tabletop Edge Options

Mission Roundover Mission Roundover

with Hand Worn Corner This edge is most popular and shown on all tops in this catalog.

Hand Hewn

45 degrees

Chevron Bedroom Collection



Shown in Clear

Reclaiming the American Landmark



Quick Ship

If specified on order, all items on this page can be ready to ship in twelve days.

Quick Ship colors available on Chevron Bedroom **Collection**:

SOLID COLORS

- Clear
- Creek Slate
- Provincial
- #3 Glaze

2-TONE COLORS

- Ebony / Creek Slate
- Ebony / Clear



Item #337-CM **Chevron Mirror**



Item #337-C9DD Chevron 9-Drawer Dresser



Item #302-CBQ **Chevron Bed** (Queen)



Item #337-C6DC Chevron 6-Drawer Chest



Item #337-C3DN Chevron 3-Drawer Nightstand



If only barns could talk

It all started a century or two ago. Trees were cut down manually-with axes. Then from the timbers the hefty beams and boards were cut.

It was a similar process for all the buildings on the homestead: house, barns and sheds or outbuildings. Everything was hand cut and structured using the tried and true mortise and tenon system. Many of the buildings stood for a century or more.

Today, with less farming and as these buildings continue to age some are restored close to their original state and others are felled or disassembled piece by piece, so that as much as possible, the precious natural resource-the wood, can be reclaimed.

After the structure is disassembled, the lumber is hauled to the lumber handling yard where it undergoes a cleaning and drying process. All the lumber is run under a metal detector twice where the nails are marked and removed, then stacked for drying.

It is then kiln-dried to 7% moisture and also to exterminate all the bugs and insects as the lumber moves closer to being useable for handcrafted reclaimed barnwood furniture.

The barnwood process is an excellent green way to preserve the old and vintage and give the precious natural resource-wood-a second life.



Stain Options Standard Colors BASE PRICE

Includes any OCS and FC Stains





OCS Medium



R-R Creek Slate





#3 Glaze

Clear

Premium Colors ADD 15%





Windswept

Includes any two-tones, glazes, paints and custom finishing.

Caring for details ON DOORS & DRAWERS



Full Extension Drawer Slides are standard. They extend fully (beyond the front of the chest), for easy access to the whole drawer. Undermount soft close slides available upon request.



Tandem Plus Blumotion Soft Close Undermount Drawer Slides are available.

Soft Close

Door Hinge.



Reverse Raised Panel Door. Breadboard Door.

Added Value

If desired, Nail and Knot Holes can be filled with Epoxy for a smoother user experience.

Caring for details ON TABLES



Equalizer slides are designed for pedestal base tables. The gear track causes them to open in both directions at the same time balancing the weight evenly.



Jngeared track



Our hefty Corner brace Removable Leg System. Standard on all leg tables.



Lever lock. Installed on all Extendable Tables for easy side

access.









styles in this catalog is two. Specify with or without skirt.



Mission Roundover with Hand Worn Corner This edge is most popular and shown on all tops in this catalog. Hand Hewn Edge

Mission Roundover

Tabletop

Edge Options

Chamfer Edge at 45 degrees



Two leaf storage with ungeared track.

Standard **Table Heights**

Dining height: 30" Counter height: 36" Bar height: 42"

Farmhouse Bedroom Collection




Shown in Clear

Reclaiming the American Landmark



Item #331-FBQ Farmhouse Bed (Queen)



Item #336-F9DD Farmhouse 9-Drawer Dresser



Item #336-F6DC Farmhouse 6-Drawer Chest



Item #336-F3DN Farmhouse 3-Drawer Nightstand



If only barns could talk

It all started a century or two ago. Trees were cut down manually-with axes. Then from the timbers the hefty beams and boards were cut.

It was a similar process for all the buildings on the homestead: house, barns and sheds or outbuildings. Everything was hand cut and structured using the tried and true mortise and tenon system. Many of the buildings stood for a century or more.

Today, with less farming and as these buildings continue to age some are restored close to their original state and others are felled or disassembled piece by piece, so that as much as possible, the precious natural resource-the wood, can be reclaimed.

After the structure is disassembled, the lumber is hauled to the lumber handling yard where it undergoes a cleaning and drying process. All the lumber is run under a metal detector twice where the nails are marked and removed, then stacked for drying.

It is then kiln-dried to 7% moisture and also to exterminate all the bugs and insects as the lumber moves closer to being useable for handcrafted reclaimed barnwood furniture.

The barnwood process is an excellent green way to preserve the old and vintage and give the precious natural resource-wood-a second life.



Stain Options Standard Colors BASE PRICE

Includes any OCS and FC Stains





OCS Medium



R-R Creek Slate





#3 Glaze

Clear

Premium Colors ADD 15%





Windswept

Includes any two-tones, glazes, paints and custom finishing.

Caring for details ON DOORS & DRAWERS



Full Extension Drawer Slides are standard. They extend fully (beyond the front of the chest), for easy access to the whole drawer. Undermount soft close slides available upon request.



Tandem Plus Blumotion Soft Close Undermount Drawer Slides are available.

Soft Close

Door Hinge.



Reverse Raised Panel Door. Breadboard Door.

Added Value

If desired, Nail and Knot Holes can be filled with Epoxy for a smoother user experience.

Caring for details ON TABLES



Equalizer slides are designed for pedestal base tables. The gear track causes them to open in both directions at the same time balancing the weight evenly.



Jngeared track



Our hefty Corner brace Removable Leg System. Standard on all leg tables.



Lever lock. Installed on all Extendable Tables for easy side

access.









styles in this catalog is two. Specify with or without skirt.



Hand Hewn Edge Chamfer

Two leaf storage with ungeared track.



Standard **Table Heights**

Dining height: 30" Counter height: 36" Bar height: 42"


Tabletop Edge Options





Shown in Windswept/#3 Glaze Tops

Reclaiming the American Landmark





Item #349-LFM London Fog Mirror



Item #349-LF9DD London Fog 9-Drawer Dresser



Item #349-LF3DN London Fog 3-Drawer Nightstand



Item #347-LFBQ London Fog Bed (Queen)





Item #349-LF6DC London Fog 6-Drawer Chest

If only barns could talk

It all started a century or two ago. Trees were cut down manually-with axes. Then from the timbers the hefty beams and boards were cut.

It was a similar process for all the buildings on the homestead: house, barns and sheds or outbuildings. Everything was hand cut and structured using the tried and true mortise and tenon system. Many of the buildings stood for a century or more.

Today, with less farming and as these buildings continue to age some are restored close to their original state and others are felled or disassembled piece by piece, so that as much as possible, the precious natural resource-the wood, can be reclaimed.

After the structure is disassembled, the lumber is hauled to the lumber handling yard where it undergoes a cleaning and drying process. All the lumber is run under a metal detector twice where the nails are marked and removed, then stacked for drying.

It is then kiln-dried to 7% moisture and also to exterminate all the bugs and insects as the lumber moves closer to being useable for handcrafted reclaimed barnwood furniture.

The barnwood process is an excellent green way to preserve the old and vintage and give the precious natural resource-wood-a second life.



Stain Options Standard Colors BASE PRICE

Includes any OCS and FC Stains





OCS Medium



R-R Creek Slate





#3 Glaze

Clear

Premium Colors ADD 15%





Windswept

Includes any two-tones, glazes, paints and custom finishing.

Caring for details ON DOORS & DRAWERS



Full Extension Drawer Slides are standard. They extend fully (beyond the front of the chest), for easy access to the whole drawer. Undermount soft close slides available upon request.



Tandem Plus Blumotion Soft Close Undermount Drawer Slides are available.

Soft Close

Door Hinge.







Reverse Raised Panel Door. Breadboard Door.

Added Value

If desired, Nail and Knot Holes can be filled with Epoxy for a smoother user experience.

Caring for details ON TABLES



Equalizer slides are designed for pedestal base tables. The gear track causes them to open in both directions at the same time balancing the weight evenly.



Jngeared track



Our hefty Corner brace Removable Leg System. Standard on all leg tables.

Lever lock. Installed on all Extendable Tables for easy side access.







styles in this catalog is two. Specify with or without skirt.



Mission Roundover Mission Roundover with Hand Worn Corner This edge is most popular and shown on all tops in this catalog. Hand Hewn Edge

Chamfer

45 degrees

Edge at

Tabletop

Edge Options

Two leaf storage with ungeared track.



Standard **Table Heights**

Dining height: 30" Counter height: 36" Bar height: 42"

Savannah Bedroom Collection



Shown in Clear

Reclaiming the American Landmark





Item #345-S9DD Savannah 9-Drawer Dresser





Item #345-S3D2DA Savannah 3-Drawer 2-Door Armoire

Comes Standard with 2 Adjustable Shelves and Clothes Rod



Item #345-S3DN Savannah 3-Drawer Nightstand



If only barns could talk

It all started a century or two ago. Trees were cut down manually-with axes. Then from the timbers the hefty beams and boards were cut.

It was a similar process for all the buildings on the homestead: house, barns and sheds or outbuildings. Everything was hand cut and structured using the tried and true mortise and tenon system. Many of the buildings stood for a century or more.

Today, with less farming and as these buildings continue to age some are restored close to their original state and others are felled or disassembled piece by piece, so that as much as possible, the precious natural resource-the wood, can be reclaimed.

After the structure is disassembled, the lumber is hauled to the lumber handling yard where it undergoes a cleaning and drying process. All the lumber is run under a metal detector twice where the nails are marked and removed, then stacked for drying.

It is then kiln-dried to 7% moisture and also to exterminate all the bugs and insects as the lumber moves closer to being useable for handcrafted reclaimed barnwood furniture.

The barnwood process is an excellent green way to preserve the old and vintage and give the precious natural resource-wood-a second life.



Stain Options Standard Colors BASE PRICE

Includes any OCS and FC Stains





OCS Medium



R-R Creek Slate





#3 Glaze

Clear

Premium Colors ADD 15%





Windswept

Includes any two-tones, glazes, paints and custom finishing.

Caring for details ON DOORS & DRAWERS



Full Extension Drawer Slides are standard. They extend fully (beyond the front of the chest), for easy access to the whole drawer. Undermount soft close slides available upon request.



Tandem Plus Blumotion Soft Close Undermount Drawer Slides are available.

Soft Close

Door Hinge.







Reverse Raised Panel Door. Breadboard Door.

Added Value

If desired, Nail and Knot Holes can be filled with Epoxy for a smoother user experience.

Caring for details ON TABLES



Equalizer slides are designed for pedestal base tables. The gear track causes them to open in both directions at the same time balancing the weight evenly.



Ungeared track



Our hefty Corner brace Removable Leg System. Standard on all leg tables.

Lever lock. Installed on all Extendable Tables for easy side access.







styles in this catalog is two. Specify with or without skirt.



Mission Roundover vith Hand Worn Corner This edge is most popular and shown on all tops in this catalog. Hand Hewn Edge

Mission

Roundover

Tabletop

Edge Options

Chamfer Edge at 45 degrees



Two leaf storage with ungeared track.

Standard **Table Heights**

Dining height: 30" Counter height: 36"

Bar height: 42"



Quincy Bedroom Collection



Shown in R-R

Reclaiming the American Landmark

Item #306-QM **Quincy Mirror**



Item #301-OBO Quincy Bed (Queen) Shown with Vintage Black Genuine Leather.

See Leather Options on page 2.



Item #306-Q7DD **Quincy 7-Drawer Dresser**



Item #306-Q5DC **Quincy 5-Drawer Chest**



Item #306-Q3DN 3-Drawer Nightstand









Farmhouse p71











Kingston p81







Margate p77

Almanzo p69



Timber Ridge p79



TV Consoles p85



Kneehole Desk p93



Half Barrel Coffee p87



Corner Media p89





Imperial p75



Urban Railroad Cart p83



Bookshelves p91



Living Room Collections

If only barns could talk

It all started a century or two ago. Trees were cut down manually-with axes. Then from the timbers the hefty beams and boards were cut.

It was a similar process for all the buildings on the homestead: house, barns and sheds or outbuildings. Everything was hand cut and structured using the tried and true mortise and tenon system. Many of the buildings stood for a century or more.

Today, with less farming and as these buildings continue to age some are restored close to their original state and others are felled or disassembled piece by piece, so that as much as possible, the precious natural resource-the wood, can be reclaimed.

After the structure is disassembled, the lumber is hauled to the lumber handling yard where it undergoes a cleaning and drying process. All the lumber is run under a metal detector twice where the nails are marked and removed, then stacked for drying.

It is then kiln-dried to 7% moisture and also to exterminate all the bugs and insects as the lumber moves closer to being useable for handcrafted reclaimed barnwood furniture.

The barnwood process is an excellent green way to preserve the old and vintage and give the precious natural resource-wood-a second life.



Stain Options Standard Colors BASE PRICE

Includes any OCS and FC Stains





OCS Medium



R-R Creek Slate





#3 Glaze

Clear

Premium Colors ADD 15%





Windswept

Includes any two-tones, glazes, paints and custom finishing.

Caring for details ON DOORS & DRAWERS



Full Extension Drawer Slides are standard. They extend fully (beyond the front of the chest), for easy access to the whole drawer. Undermount soft close slides available upon request.



Tandem Plus Blumotion Soft Close Undermount Drawer Slides are available.

Soft Close

Door Hinge.



Reverse Raised Panel Door. Breadboard Door.

Added Value

If desired, Nail and Knot Holes can be filled with Epoxy for a smoother user experience.

Caring for details ON TABLES



Equalizer slides are designed for pedestal base tables. The gear track causes them to open in both directions at the same time balancing the weight evenly.



Ungeared track.



Our hefty Corner brace Removable Leg System. Standard on all leg tables.



Lever lock. Installed on all Extendable Tables for easy side

access.









styles in this catalog is two. Specify with or without skirt.



Mission Roundover with Hand Worn Corner This edge is most popular and shown on all tops in this catalog. Hand Hewn Edge

Mission

Roundover

Tabletop

Edge Options

Chamfer Edge at 45 degrees



Two leaf storage with ungeared track.

Standard **Table Heights**

Dining height: 30" Counter height: 36" Bar height: 42"



Almanzo Occasionals



Shown in Clear

Reclaiming the American Landmark



Item #376-ACTS Almanzo Coffee Table with Shelf 22"W x 42"L x 18"H

Item #376-ACT Almanzo Coffee Table 22"W x 42"L x 18"H



Item #376-ASTS Almanzo Sofa Table with Shelf 18"W x 42"L x 30"H

Item #376-AST Almanzo Sofa Table 18"W x 42"L x 30"H



Item #376-AETS Almanzo End Table with Shelf 22"W x 24"L x 22"H

Item #376-AET Almanzo End Table 22"W x 24"L x 22"H



If only barns could talk

It all started a century or two ago. Trees were cut down manually-with axes. Then from the timbers the hefty beams and boards were cut.

It was a similar process for all the buildings on the homestead: house, barns and sheds or outbuildings. Everything was hand cut and structured using the tried and true mortise and tenon system. Many of the buildings stood for a century or more.

Today, with less farming and as these buildings continue to age some are restored close to their original state and others are felled or disassembled piece by piece, so that as much as possible, the precious natural resource-the wood, can be reclaimed.

After the structure is disassembled, the lumber is hauled to the lumber handling yard where it undergoes a cleaning and drying process. All the lumber is run under a metal detector twice where the nails are marked and removed, then stacked for drying.

It is then kiln-dried to 7% moisture and also to exterminate all the bugs and insects as the lumber moves closer to being useable for handcrafted reclaimed barnwood furniture.

The barnwood process is an excellent green way to preserve the old and vintage and give the precious natural resource-wood-a second life.



Stain Options Standard Colors BASE PRICE

Includes any OCS and FC Stains





OCS Medium



Creek Slate R-R





#3 Glaze

Clear

Premium Colors ADD 15%





Windswept

Includes any two-tones, glazes, paints and custom finishing.

Caring for details ON DOORS & DRAWERS



Full Extension Drawer Slides are standard. They extend fully (beyond the front of the chest), for easy access to the whole drawer. Undermount soft close slides available upon request.



Tandem Plus Blumotion Soft Close Undermount Drawer Slides are available.

Soft Close

Door Hinge.



Reverse Raised Panel Door. Breadboard Door.

Added Value

If desired, Nail and Knot Holes can be filled with Epoxy for a smoother user experience.

Caring for details ON TABLES



Equalizer slides are designed for pedestal base tables. The gear track causes them to open in both directions at the same time balancing the weight evenly.



Ungeared track.



Our hefty Corner brace Removable Leg System. Standard on all leg tables.



Lever lock. Installed on all Extendable Tables for easy side

access.









styles in this catalog is two. Specify with or without skirt.



Roundover Mission Roundover vith Hand Worn Corner This edge is most popular and shown on all tops in this catalog.

Mission

Tabletop

Edge Options

Hand Hewn Edge

> Chamfer Edge at 45 degrees

Farmhouse Occasionals



Shown in Distressed Pearl/Clear Top



Two leaf storage with ungeared track.

Standard **Table Heights**

Dining height: 30"

Counter height: 36" Bar height: 42"

Reclaiming the American Landmark



Quick Ship

If specified on order, all items on this page can be ready to ship in twelve days.

Quick Ship colors available on Farmhouse Occasionals:

SOLID COLORS

- Clear
- Distressed Pearl
- Provincial
- #3 Glaze
- 2-TONE COLORS
- Distressed Pearl / Clear
- Distressed Pearl / #3 Glaze



Item #377-FCT Farmhouse Coffee Table 22"W x 42"L x 18"H



Item #377-FST Farmhouse Sofa Table 18"W x 42"L x 30"H



Item #377-FET Farmhouse End Table 22"W x 24"L x 22"H



If only barns could talk

It all started a century or two ago. Trees were cut down manually-with axes. Then from the timbers the hefty beams and boards were cut.

It was a similar process for all the buildings on the homestead: house, barns and sheds or outbuildings. Everything was hand cut and structured using the tried and true mortise and tenon system. Many of the buildings stood for a century or more.

Today, with less farming and as these buildings continue to age some are restored close to their original state and others are felled or disassembled piece by piece, so that as much as possible, the precious natural resource-the wood, can be reclaimed.

After the structure is disassembled, the lumber is hauled to the lumber handling yard where it undergoes a cleaning and drying process. All the lumber is run under a metal detector twice where the nails are marked and removed, then stacked for drying.

It is then kiln-dried to 7% moisture and also to exterminate all the bugs and insects as the lumber moves closer to being useable for handcrafted reclaimed barnwood furniture.

The barnwood process is an excellent green way to preserve the old and vintage and give the precious natural resource-wood-a second life.



Stain Options Standard Colors BASE PRICE

Includes any OCS and FC Stains





OCS Medium



R-R Creek Slate





#3 Glaze

Clear

Premium Colors ADD 15%





Windswept

Includes any two-tones, glazes, paints and custom finishing.

Caring for details ON DOORS & DRAWERS



Full Extension Drawer Slides are standard. They extend fully (beyond the front of the chest), for easy access to the whole drawer. Undermount soft close slides available upon request.



Tandem Plus Blumotion Soft Close Undermount Drawer Slides are available.

Soft Close

Door Hinge.



Reverse Raised Panel Door. Breadboard Door.

Added Value

If desired, Nail and Knot Holes can be filled with Epoxy for a smoother user experience.

Caring for details ON TABLES



Equalizer slides are designed for pedestal base tables. The gear track causes them to open in both directions at the same time balancing the weight evenly.



Ungeared track.



Our hefty Corner brace Removable Leg System. Standard on all leg tables.



Lever lock. Installed on all Extendable Tables for easy side

access.









styles in this catalog is two. Specify with or without skirt.



Mission Roundover with Hand Worn Corner This edge is most popular and shown on all tops in this catalog. Hand Hewn Edge

Tabletop

Edge Options

Mission Roundover

Chamfer Edge at 45 degrees



Two leaf storage with ungeared track.

Standard **Table Heights**

Dining height: 30" Counter height: 36"

Bar height: 42"

Grove Occasionals



Shown in Clear

Reclaiming the American Landmark





Item #366-GCT **Grove Coffee Table** 22"W x 42"L x 18"H



Item #366-GST **Grove Sofa Table** 18"W x 42"L x 30"H



Item #366-GET **Grove End Table** 22"W x 24"L x 22"H



If only barns could talk

It all started a century or two ago. Trees were cut down manually-with axes. Then from the timbers the hefty beams and boards were cut.

It was a similar process for all the buildings on the homestead: house, barns and sheds or outbuildings. Everything was hand cut and structured using the tried and true mortise and tenon system. Many of the buildings stood for a century or more.

Today, with less farming and as these buildings continue to age some are restored close to their original state and others are felled or disassembled piece by piece, so that as much as possible, the precious natural resource-the wood, can be reclaimed.

After the structure is disassembled, the lumber is hauled to the lumber handling yard where it undergoes a cleaning and drying process. All the lumber is run under a metal detector twice where the nails are marked and removed, then stacked for drying.

It is then kiln-dried to 7% moisture and also to exterminate all the bugs and insects as the lumber moves closer to being useable for handcrafted reclaimed barnwood furniture.

The barnwood process is an excellent green way to preserve the old and vintage and give the precious natural resource-wood-a second life.



Stain Options Standard Colors BASE PRICE

Includes any OCS and FC Stains





OCS Medium



R-R Creek Slate





#3 Glaze

Clear

Premium Colors ADD 15%





Windswept

Includes any two-tones, glazes, paints and custom finishing.

Caring for details ON DOORS & DRAWERS



Full Extension Drawer Slides are standard. They extend fully (beyond the front of the chest), for easy access to the whole drawer. Undermount soft close slides available upon request.



Tandem Plus Blumotion Soft Close Undermount Drawer Slides are available.

Soft Close

Door Hinge.



Reverse Raised Panel Door. Breadboard Door.

Added Value

If desired, Nail and Knot Holes can be filled with Epoxy for a smoother user experience.

Caring for details ON TABLES



Equalizer slides are designed for pedestal base tables. The gear track causes them to open in both directions at the same time balancing the weight evenly.



Ungeared track.



Our hefty Corner brace Removable Leg System. Standard on all leg tables.



Lever lock. Installed on all Extendable Tables for easy side

access.









styles in this catalog is two. Specify with or without skirt.



Mission Roundover with Hand Worn Corner This edge is most popular and shown on all tops in this catalog. Hand Hewn Edge

Mission Roundover

Tabletop

Edge Options

Chamfer Edge at 45 degrees



Two leaf storage with ungeared track.

Standard **Table Heights**

Dining height: 30" Counter height: 36" Bar height: 42"

Imperial Occasionals



Shown in Clear

Reclaiming the American Landmark



Item #378-ICT Imperial Coffee Table 22"W x 42"L x 18"H



Item #378-IST Imperial Sofa Table 18"W x 42"L x 30"H



Item #378-IET Imperial End Table 22"W x 24"L x 22"H



If only barns could talk

It all started a century or two ago. Trees were cut down manually-with axes. Then from the timbers the hefty beams and boards were cut.

It was a similar process for all the buildings on the homestead: house, barns and sheds or outbuildings. Everything was hand cut and structured using the tried and true mortise and tenon system. Many of the buildings stood for a century or more.

Today, with less farming and as these buildings continue to age some are restored close to their original state and others are felled or disassembled piece by piece, so that as much as possible, the precious natural resource-the wood, can be reclaimed.

After the structure is disassembled, the lumber is hauled to the lumber handling yard where it undergoes a cleaning and drying process. All the lumber is run under a metal detector twice where the nails are marked and removed, then stacked for drying.

It is then kiln-dried to 7% moisture and also to exterminate all the bugs and insects as the lumber moves closer to being useable for handcrafted reclaimed barnwood furniture.

The barnwood process is an excellent green way to preserve the old and vintage and give the precious natural resource-wood-a second life.



Stain Options Standard Colors BASE PRICE

Includes any OCS and FC Stains





OCS Medium



R-R Creek Slate





#3 Glaze

Clear

Premium Colors ADD 15%





Windswept

Includes any two-tones, glazes, paints and custom finishing.

Caring for details ON DOORS & DRAWERS



Full Extension Drawer Slides are standard. They extend fully (beyond the front of the chest), for easy access to the whole drawer. Undermount soft close slides available upon request.



Tandem Plus Blumotion Soft Close Undermount Drawer Slides are available.

Soft Close

Door Hinge.



Reverse Raised Panel Door. Breadboard Door.

Added Value

If desired, Nail and Knot Holes can be filled with Epoxy for a smoother user experience.

Caring for details ON TABLES



Equalizer slides are designed for pedestal base tables. The gear track causes them to open in both directions at the same time balancing the weight evenly.



Ungeared track.



Our hefty Corner brace Removable Leg System. Standard on all leg tables.



Lever lock. Installed on all Extendable Tables for easy side

access.









styles in this catalog is two. Specify with or without skirt.



Two leaf storage with ungeared track.



Standard **Table Heights**

Dining height: 30" Counter height: 36" Bar height: 42"

Tabletop Edge Options



Chamfer Edge at 45 degrees

Margate Occasionals



Shown in White with Black Glaze / #3 Glaze Top

Reclaiming the American Landmark



Item #373-MCT Margate Coffee Table 24"W x 48"L x 18"H



Item #373-MST Margate Sofa Table 20"W x 48"L x 30"H



Item #373-MET Margate End Table 24"W x 24"L x 22"H



If only barns could talk

It all started a century or two ago. Trees were cut down manually-with axes. Then from the timbers the hefty beams and boards were cut.

It was a similar process for all the buildings on the homestead: house, barns and sheds or outbuildings. Everything was hand cut and structured using the tried and true mortise and tenon system. Many of the buildings stood for a century or more.

Today, with less farming and as these buildings continue to age some are restored close to their original state and others are felled or disassembled piece by piece, so that as much as possible, the precious natural resource-the wood, can be reclaimed.

After the structure is disassembled, the lumber is hauled to the lumber handling yard where it undergoes a cleaning and drying process. All the lumber is run under a metal detector twice where the nails are marked and removed, then stacked for drying.

It is then kiln-dried to 7% moisture and also to exterminate all the bugs and insects as the lumber moves closer to being useable for handcrafted reclaimed barnwood furniture.

The barnwood process is an excellent green way to preserve the old and vintage and give the precious natural resource-wood-a second life.



Stain Options Standard Colors BASE PRICE

Includes any OCS and FC Stains





OCS Medium



R-R Creek Slate





#3 Glaze

Clear

Premium Colors ADD 15%





Windswept

Includes any two-tones, glazes, paints and custom finishing.

Caring for details ON DOORS & DRAWERS



Full Extension Drawer Slides are standard. They extend fully (beyond the front of the chest), for easy access to the whole drawer. Undermount soft close slides available upon request.



Tandem Plus Blumotion Soft Close Undermount Drawer Slides are available.

Soft Close

Door Hinge.



Reverse Raised Panel Door. Breadboard Door.

Added Value

If desired, Nail and Knot Holes can be filled with Epoxy for a smoother user experience.

Caring for details ON TABLES



Equalizer slides are designed for pedestal base tables. The gear track causes them to open in both directions at the same time balancing the weight evenly.



Ungeared track.



Our hefty Corner brace Removable Leg System. Standard on all leg tables.



Lever lock. Installed on all Extendable Tables for easy side

access.









styles in this catalog is two. Specify with or without skirt.



Roundover Mission Roundover vith Hand Worn Corner This edge is most popular and shown on all tops in this catalog. Hand Hewn Edge

Mission

Chamfer Edge at 45 degrees



Two leaf storage with ungeared track.

Standard **Table Heights**

Dining height: 30" Counter height: 36" Bar height: 42"



Timber Ridge Occasionals Tabletop Edge Options



Shown in Clear

Reclaiming the American Landmark





Item #371-TRCTS Timber Ridge Coffee Table with Shelf 22"W x 42"L x 18"H

Item #371-TRCT Timber Ridge Coffee Table 22"W x 42"L x 18"H



Item #371-TRSTS Timber Ridge Sofa Table with Shelf 18"W x 42"L x 30"H

Item #371-TRST Timber Ridge Sofa Table 18"W x 42"L x 30"H



Item #371-TRETS Timber Ridge End Table with Shelf 22"W x 24"L x 22"H

Item #371-TRET Timber Ridge End Table 22"W x 24"L x 22"H



If only barns could talk

It all started a century or two ago. Trees were cut down manually-with axes. Then from the timbers the hefty beams and boards were cut.

It was a similar process for all the buildings on the homestead: house, barns and sheds or outbuildings. Everything was hand cut and structured using the tried and true mortise and tenon system. Many of the buildings stood for a century or more.

Today, with less farming and as these buildings continue to age some are restored close to their original state and others are felled or disassembled piece by piece, so that as much as possible, the precious natural resource-the wood, can be reclaimed.

After the structure is disassembled, the lumber is hauled to the lumber handling yard where it undergoes a cleaning and drying process. All the lumber is run under a metal detector twice where the nails are marked and removed, then stacked for drying.

It is then kiln-dried to 7% moisture and also to exterminate all the bugs and insects as the lumber moves closer to being useable for handcrafted reclaimed barnwood furniture.

The barnwood process is an excellent green way to preserve the old and vintage and give the precious natural resource-wood-a second life.



Stain Options Standard Colors BASE PRICE

Includes any OCS and FC Stains





OCS Medium



R-R Creek Slate





#3 Glaze

Clear

Premium Colors ADD 15%





Windswept

Includes any two-tones, glazes, paints and custom finishing.

Caring for details ON DOORS & DRAWERS



Full Extension Drawer Slides are standard. They extend fully (beyond the front of the chest), for easy access to the whole drawer. Undermount soft close slides available upon request.



Tandem Plus Blumotion Soft Close Undermount Drawer Slides are available.

Soft Close

Door Hinge.



Reverse Raised Panel Door. Breadboard Door.

Added Value

If desired, Nail and Knot Holes can be filled with Epoxy for a smoother user experience.

Caring for details ON TABLES



Equalizer slides are designed for pedestal base tables. The gear track causes them to open in both directions at the same time balancing the weight evenly.



Jngeared track



Our hefty Corner brace Removable Leg System. Standard on all leg tables.



Lever lock. Installed on all Extendable Tables for easy side

access.









styles in this catalog is two. Specify with or without skirt.



This edge is most popular and shown on all tops in this catalog. Hand Hewn Edge

Tabletop

Edge Options

Mission

Roundover

Mission Roundover with Hand Worn Corner

> Chamfer Edge at 45 degrees



Two leaf storage with ungeared track.

Standard **Table Heights**

Dining height: 30" Counter height: 36"

Bar height: 42"



Kingston Living Room Collection



Shown in #3 Glaze

Reclaiming the American Landmark



Item #351-KLPW **Kingston Loveseat** Solid Panel Sides Wallhugger Push Back Reclining

Shown in: Frame: #3 Glaze Fabric: 16-81 Linen





Item #351-KRSP **Kingston Recliner** Slatted Sides Push Back Reclining

Shown in: Frame: #3 Glaze Fabric: 16-81 Linen



Item #212-362160 Kingston Barn Door TV Stand 36"H x 21"D x 60"W



Item #501-2650 Urban Railroad Cart Coffee Table 26"W x 50"L x 16" H



Item #376-ASTS Kingston Sofa Table with Shelf 18"W x 42"L x 30"H



Item #376-AETS Kingston End Table with Shelf 22"W x 24"L x 22"H



If only barns could talk

It all started a century or two ago. Trees were cut down manually-with axes. Then from the timbers the hefty beams and boards were cut.

It was a similar process for all the buildings on the homestead: house, barns and sheds or outbuildings. Everything was hand cut and structured using the tried and true mortise and tenon system. Many of the buildings stood for a century or more.

Today, with less farming and as these buildings continue to age some are restored close to their original state and others are felled or disassembled piece by piece, so that as much as possible, the precious natural resource-the wood, can be reclaimed.

After the structure is disassembled, the lumber is hauled to the lumber handling yard where it undergoes a cleaning and drying process. All the lumber is run under a metal detector twice where the nails are marked and removed, then stacked for drying.

It is then kiln-dried to 7% moisture and also to exterminate all the bugs and insects as the lumber moves closer to being useable for handcrafted reclaimed barnwood furniture.

The barnwood process is an excellent green way to preserve the old and vintage and give the precious natural resource-wood-a second life.



Stain Options Standard Colors BASE PRICE

Includes any OCS and FC Stains





OCS Medium



R-R Creek Slate





#3 Glaze

Clear

Premium Colors ADD 15%





Windswept

Includes any two-tones, glazes, paints and custom finishing.

Caring for details ON DOORS & DRAWERS



Full Extension Drawer Slides are standard. They extend fully (beyond the front of the chest), for easy access to the whole drawer. Undermount soft close slides available upon request.



Tandem Plus Blumotion Soft Close Undermount Drawer Slides are available.

Soft Close

Door Hinge.



Reverse Raised Panel Door. Breadboard Door.

Added Value

If desired, Nail and Knot Holes can be filled with Epoxy for a smoother user experience.

Caring for details ON TABLES



Equalizer slides are designed for pedestal base tables. The gear track causes them to open in both directions at the same time balancing the weight evenly.



Jngeared track



Our hefty Corner brace Removable Leg System. Standard on all leg tables.



Lever lock. Installed on all Extendable Tables for easy side

access.









styles in this catalog is two. Specify with or without skirt.



Roundover Mission Roundover vith Hand Worn Corner This edge is most popular and shown on all tops in this catalog. Hand Hewn Edge Chamfer

Edge at

45 degrees

Mission

Tabletop

Edge Options

Two leaf storage with ungeared track.



Standard **Table Heights**

Dining height: 30" Counter height: 36" Bar height: 42"

Urban Railroad Cart



Shown in Clear

Reclaiming the American Landmark



Quick Ship

If specified on order, all items on this page can be ready to ship in twelve days.

Quick Ship colors available on **Urban Railroad Cart**:

- Clear
- #3 Glaze





Note: This cart is available for in-store sales only. Online sales are reserved

Shown in optional #3 Glaze





If only barns could talk

It all started a century or two ago. Trees were cut down manually-with axes. Then from the timbers the hefty beams and boards were cut.

It was a similar process for all the buildings on the homestead: house, barns and sheds or outbuildings. Everything was hand cut and structured using the tried and true mortise and tenon system. Many of the buildings stood for a century or more.

Today, with less farming and as these buildings continue to age some are restored close to their original state and others are felled or disassembled piece by piece, so that as much as possible, the precious natural resource-the wood, can be reclaimed.

After the structure is disassembled, the lumber is hauled to the lumber handling yard where it undergoes a cleaning and drying process. All the lumber is run under a metal detector twice where the nails are marked and removed, then stacked for drying.

It is then kiln-dried to 7% moisture and also to exterminate all the bugs and insects as the lumber moves closer to being useable for handcrafted reclaimed barnwood furniture.

The barnwood process is an excellent green way to preserve the old and vintage and give the precious natural resource-wood-a second life.



Stain Options Standard Colors BASE PRICE

Includes any OCS and FC Stains





OCS Medium



R-R Creek Slate





#3 Glaze

Clear

Premium Colors ADD 15%





Windswept

Includes any two-tones, glazes, paints and custom finishing.

Caring for details ON DOORS & DRAWERS



Full Extension Drawer Slides are standard. They extend fully (beyond the front of the chest), for easy access to the whole drawer. Undermount soft close slides available upon request.



Tandem Plus Blumotion Soft Close Undermount Drawer Slides are available.

Soft Close

Door Hinge.



Reverse Raised Panel Door. Breadboard Door.

Added Value

If desired, Nail and Knot Holes can be filled with Epoxy for a smoother user experience.

Caring for details ON TABLES



Equalizer slides are designed for pedestal base tables. The gear track causes them to open in both directions at the same time balancing the weight evenly.



Ungeared track.



Our hefty Corner brace Removable Leg System. Standard on all leg tables.



Lever lock. Installed on all Extendable Tables for easy side

access.









styles in this catalog is two. Specify with or without skirt.



in this catalog. Hand Hewn Edge Chamfer Edge at

Tabletop

Edge Options

Mission Roundover

Mission Roundover

This edge is most

shown on all tops

popular and

45 degrees

vith Hand Worn Corner

Two leaf storage with ungeared track.



Standard **Table Heights**

Dining height: 30" Counter height: 36" Bar height: 42"



TV Consoles



Shown in #3 Glaze

Reclaiming the American Landmark



Item #212-362160 Barn Door TV Stand 36"H x 21"D x 60"W Shown in #3 Glaze



Item #381-TRTC260 Timber Ridge TV Console 60" with shelf With 2 drawers and player slot 60"



Item #381-TRTC360 Timber Ridge TV Console 60" with shelf With 3 drawers 60"



If only barns could talk

It all started a century or two ago. Trees were cut down manually-with axes. Then from the timbers the hefty beams and boards were cut.

It was a similar process for all the buildings on the homestead: house, barns and sheds or outbuildings. Everything was hand cut and structured using the tried and true mortise and tenon system. Many of the buildings stood for a century or more.

Today, with less farming and as these buildings continue to age some are restored close to their original state and others are felled or disassembled piece by piece, so that as much as possible, the precious natural resource-the wood, can be reclaimed.

After the structure is disassembled, the lumber is hauled to the lumber handling yard where it undergoes a cleaning and drying process. All the lumber is run under a metal detector twice where the nails are marked and removed, then stacked for drying.

It is then kiln-dried to 7% moisture and also to exterminate all the bugs and insects as the lumber moves closer to being useable for handcrafted reclaimed barnwood furniture.

The barnwood process is an excellent green way to preserve the old and vintage and give the precious natural resource-wood-a second life.



Stain Options Standard Colors BASE PRICE

Includes any OCS and FC Stains





OCS Medium



R-R Creek Slate





#3 Glaze

Clear

Premium Colors ADD 15%





Windswept

Includes any two-tones, glazes, paints and custom finishing.

Caring for details ON DOORS & DRAWERS



Full Extension Drawer Slides are standard. They extend fully (beyond the front of the chest), for easy access to the whole drawer. Undermount soft close slides available upon request.



Tandem Plus Blumotion Soft Close Undermount Drawer Slides are available.

Soft Close

Door Hinge.



Reverse Raised Panel Door. Breadboard Door.

Added Value

If desired, Nail and Knot Holes can be filled with Epoxy for a smoother user experience.

Caring for details ON TABLES



Equalizer slides are designed for pedestal base tables. The gear track causes them to open in both directions at the same time balancing the weight evenly.



Ungeared track



Our hefty Corner brace Removable Leg System. Standard on all leg tables.



Lever lock. Installed on all Extendable Tables for easy side

access.









styles in this catalog is two. Specify with or without skirt.



Mission Roundover vith Hand Worn Corner This edge is most popular and shown on all tops in this catalog. Hand Hewn Edge

Tabletop

Edge Options

Mission Roundover

Chamfer Edge at 45 degrees



Two leaf storage with ungeared track.

Standard **Table Heights**

Dining height: 30" Counter height: 36" Bar height: 42"



Half Barrel Coffee Table



Shown in Clear

Reclaiming the American Landmark



Item #401-2848S Half Barrel Coffee Table with solid top 28"W x 48"L x 20"H



Item #401-2848L Half Barrel Coffee Table with lift top 28"W x 48"L x 20"H



If only barns could talk

It all started a century or two ago. Trees were cut down manually-with axes. Then from the timbers the hefty beams and boards were cut.

It was a similar process for all the buildings on the homestead: house, barns and sheds or outbuildings. Everything was hand cut and structured using the tried and true mortise and tenon system. Many of the buildings stood for a century or more.

Today, with less farming and as these buildings continue to age some are restored close to their original state and others are felled or disassembled piece by piece, so that as much as possible, the precious natural resource-the wood, can be reclaimed.

After the structure is disassembled, the lumber is hauled to the lumber handling yard where it undergoes a cleaning and drying process. All the lumber is run under a metal detector twice where the nails are marked and removed, then stacked for drying.

It is then kiln-dried to 7% moisture and also to exterminate all the bugs and insects as the lumber moves closer to being useable for handcrafted reclaimed barnwood furniture.

The barnwood process is an excellent green way to preserve the old and vintage and give the precious natural resource-wood-a second life.



Stain Options Standard Colors BASE PRICE

Includes any OCS and FC Stains





OCS Medium



R-R Creek Slate





#3 Glaze

Clear

Premium Colors ADD 15%





Windswept

Includes any two-tones, glazes, paints and custom finishing.

Caring for details ON DOORS & DRAWERS



Full Extension Drawer Slides are standard. They extend fully (beyond the front of the chest), for easy access to the whole drawer. Undermount soft close slides available upon request.



Tandem Plus Blumotion Soft Close Undermount Drawer Slides are available.

Soft Close

Door Hinge.



Reverse Raised Panel Door. Breadboard Door.

Added Value

If desired, Nail and Knot Holes can be filled with Epoxy for a smoother user experience.

Caring for details ON TABLES



Equalizer slides are designed for pedestal base tables. The gear track causes them to open in both directions at the same time balancing the weight evenly.



Jngeared track



Our hefty Corner brace Removable Leg System. Standard on all leg tables.



Lever lock. Installed on all Extendable Tables for easy side

access.









styles in this catalog is two. Specify with or without skirt.



Mission Roundover Mission Roundover vith Hand Worn Corner This edge is most popular and shown on all tops in this catalog. Hand Hewn Edge Chamfer

Edge at

45 degrees

Tabletop

Edge Options

Two leaf storage with ungeared track.



Standard **Table Heights**

Dining height: 30" Counter height: 36" Bar height: 42"



Corner Media Center



Shown in Clear

Reclaiming the American Landmark

Item #396-CMC **Corner Media Center** without Fireplace Available with straight back. 36"H x 42"D x 60"W



Item #396-CMCF Corner Media Center with Fireplace insert Available with straight back. 36"H x 42"D x 60"W





If only barns could talk

It all started a century or two ago. Trees were cut down manually-with axes. Then from the timbers the hefty beams and boards were cut.

It was a similar process for all the buildings on the homestead: house, barns and sheds or outbuildings. Everything was hand cut and structured using the tried and true mortise and tenon system. Many of the buildings stood for a century or more.

Today, with less farming and as these buildings continue to age some are restored close to their original state and others are felled or disassembled piece by piece, so that as much as possible, the precious natural resource-the wood, can be reclaimed.

After the structure is disassembled, the lumber is hauled to the lumber handling yard where it undergoes a cleaning and drying process. All the lumber is run under a metal detector twice where the nails are marked and removed, then stacked for drying.

It is then kiln-dried to 7% moisture and also to exterminate all the bugs and insects as the lumber moves closer to being useable for handcrafted reclaimed barnwood furniture.

The barnwood process is an excellent green way to preserve the old and vintage and give the precious natural resource-wood-a second life.



Stain Options Standard Colors BASE PRICE

Includes any OCS and FC Stains





OCS Medium



R-R Creek Slate





#3 Glaze

Clear

Premium Colors ADD 15%





Windswept

Includes any two-tones, glazes, paints and custom finishing.

Caring for details ON DOORS & DRAWERS



Full Extension Drawer Slides are standard. They extend fully (beyond the front of the chest), for easy access to the whole drawer. Undermount soft close slides available upon request.



Tandem Plus Blumotion Soft Close Undermount Drawer Slides are available.

Soft Close

Door Hinge.



Reverse Raised Panel Door. Breadboard Door.

Added Value

If desired, Nail and Knot Holes can be filled with Epoxy for a smoother user experience.

Caring for details ON TABLES



Equalizer slides are designed for pedestal base tables. The gear track causes them to open in both directions at the same time balancing the weight evenly.



Jngeared track



Our hefty Corner brace Removable Leg System. Standard on all leg tables.



Lever lock. Installed on all Extendable Tables for easy side

access.









styles in this catalog is two. Specify with or without skirt.



Mission Roundover Mission Roundover vith Hand Worn Corner This edge is most popular and shown on all tops in this catalog. Hand Hewn Edge

Tabletop

Edge Options

Chamfer Edge at 45 degrees



Two leaf storage with ungeared track.

Standard **Table Heights**

Dining height: 30" Counter height: 36"

Bar height: 42"

Book Shelves



Shown in Clear

Reclaiming the American Landmark



Item #397-3672 Bookshelf · 5-Shelf 36"W x 72"H x 13-1/2"D



Item #397-3660 Bookshelf · 4-Shelf 36"W x 60"H x 13-1/2"D



Item #397-3648 Bookshelf · 3-Shelf 36"W x 48"H x 13-1/2"D



If only barns could talk

It all started a century or two ago. Trees were cut down manually-with axes. Then from the timbers the hefty beams and boards were cut.

It was a similar process for all the buildings on the homestead: house, barns and sheds or outbuildings. Everything was hand cut and structured using the tried and true mortise and tenon system. Many of the buildings stood for a century or more.

Today, with less farming and as these buildings continue to age some are restored close to their original state and others are felled or disassembled piece by piece, so that as much as possible, the precious natural resource-the wood, can be reclaimed.

After the structure is disassembled, the lumber is hauled to the lumber handling yard where it undergoes a cleaning and drying process. All the lumber is run under a metal detector twice where the nails are marked and removed, then stacked for drying.

It is then kiln-dried to 7% moisture and also to exterminate all the bugs and insects as the lumber moves closer to being useable for handcrafted reclaimed barnwood furniture.

The barnwood process is an excellent green way to preserve the old and vintage and give the precious natural resource-wood-a second life.



Stain Options Standard Colors BASE PRICE

Includes any OCS and FC Stains





OCS Medium



R-R Creek Slate





#3 Glaze

Clear

Premium Colors ADD 15%





Windswept

Includes any two-tones, glazes, paints and custom finishing.

Caring for details ON DOORS & DRAWERS



Full Extension Drawer Slides are standard. They extend fully (beyond the front of the chest), for easy access to the whole drawer. Undermount soft close slides available upon request.



Tandem Plus Blumotion Soft Close Undermount Drawer Slides are available.

Soft Close

Door Hinge.







Reverse Raised Panel Door. Breadboard Door.

Added Value

If desired, Nail and Knot Holes can be filled with Epoxy for a smoother user experience.

Caring for details ON TABLES



Equalizer slides are designed for pedestal base tables. The gear track causes them to open in both directions at the same time balancing the weight evenly.



Jngeared track



Our hefty Corner brace Removable Leg System. Standard on all leg tables.

Lever lock. Installed on all Extendable Tables for easy side access.







styles in this catalog is two. Specify with or without skirt.



Mission Roundover Mission Roundover vith Hand Worn Corner This edge is most popular and shown on all tops in this catalog. Hand Hewn Edge

Tabletop

Edge Options

Chamfer Edge at 45 degrees



Two leaf storage with ungeared track.

Standard **Table Heights**

Dining height: 30" Counter height: 36" Bar height: 42"

Kneehole Desk



Shown in Clear

Reclaiming the American Landmark



Item #461-BKHD 6936 Barnwood Kneehole Desk 4 file drawers. 1 pencil drawer. 69"W x 36"D x 30"H

Note: Call for custom office desks and prices.







AUTHORIZED DEALER